

SOBHAORBIS



The Sobha Way

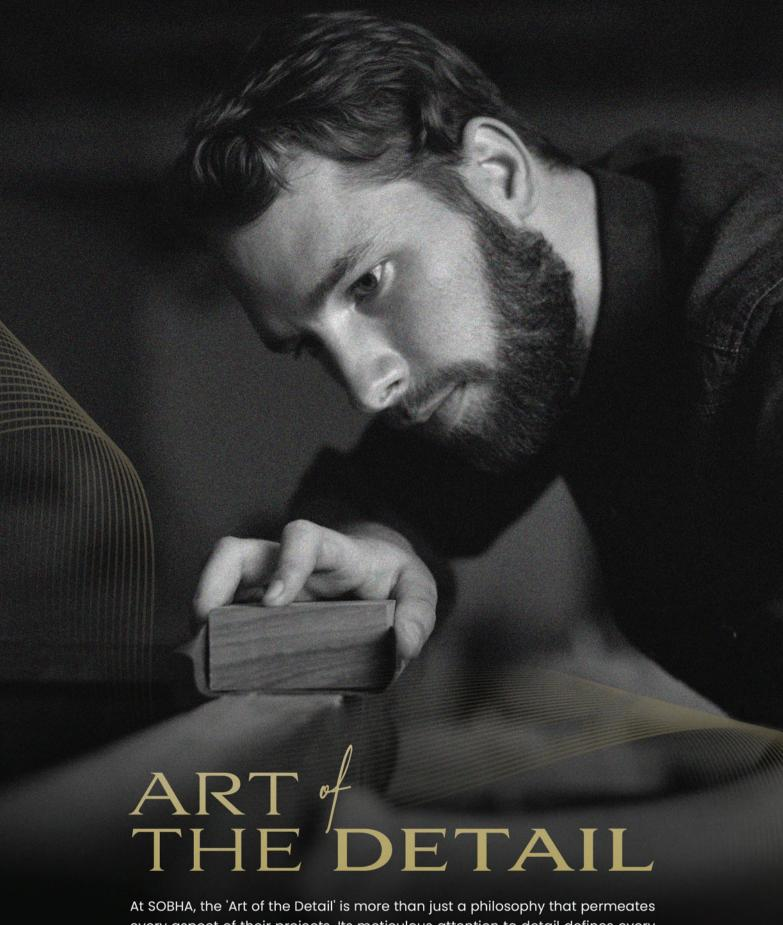
SOBHA REALTY
REDEFINES THE
CONCEPT OF LUXURY
RESIDENTIAL LIVING
WITH A REPERTOIRE
OF REAL ESTATE
PROJECTS ACROSS
DUBAI.

Pioneering the 'Backward Integration' model in real estate, Sobha Realty employs in-house mastery to create a unique offering of fine living that extends beyond customer's expectations.

Backward Integration

The foremost backward integrated company known in the world with all the key competencies and in-house resources to deliver a project from conceptualization to completion ensuring:

TIMELY DELIVERY UNMATCHED QUALITY



At SOBHA, the 'Art of the Detail' is more than just a philosophy that permeates every aspect of their projects. Its meticulous attention to detail defines every project, crafting luxury living experiences that go beyond the ordinary. From architectural precision to premium materials and innovative technologies, SOBHA's commitment to perfection ensures each property is a masterpiece of fine living.



A VIBRANT CITY WITHIN ~ CITY


Nestled in Dubai's vibrant tapestry, Motor City offers a coveted blend of cobblestone lanes and spacious homes, creating refined charm. This enclave near Al Barari and Al Barsha features residential buildings, office towers, and motorsport facilities.

DISCOVER CHARMED LIFESTYLE

DUBAI'S OASIS OF ELEGANCE, WHERE EVERY CORNER BECKONS WITH THRILLING ADVENTURES AND TRANQUIL RETREATS!

Dubai Motor City boasts amenities like the Adrenaline-pumping Dubai Autodrome and First Avenue Mall. Every corner offers a unique mix of leisure and excitement.





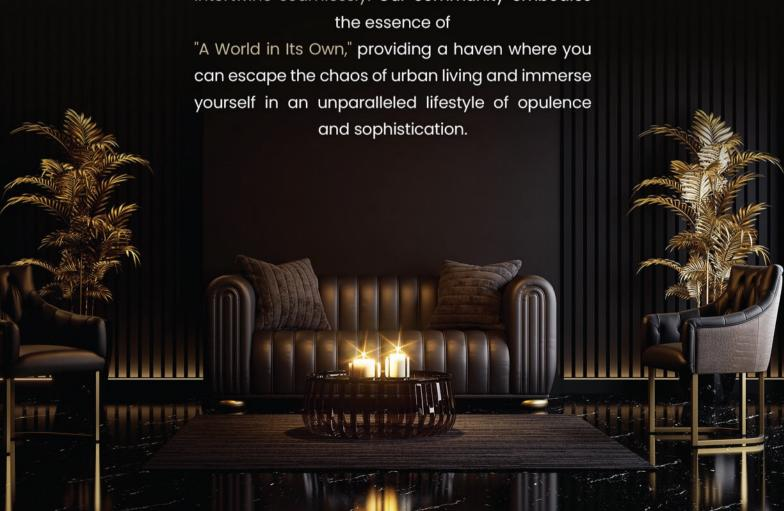
The choice of concentric circles for our logo symbolizes the seamless integration and unity within our luxury-focused community living property. Just as the circles radiate outward from a central point, our amenities and services are interconnected, forming a harmonious environment where residents can experience a world of luxury without ever having to leave the community. The concentric circles also evoke a sense of exclusivity and sophistication, reflecting the premium lifestyle that our residents can expect. With our tagline, "A world in its own," we encapsulate the idea that within our community, residents can find everything they desire, creating a self-contained world of elegance and convenience.





A WORLD IN ITS OWN

Break free from the mundane and embrace a realm where luxury, convenience, and connectivity intertwine seamlessly. Our community embodies the essence of "A World in Its Own," providing a haven where you







Step into the world of SOBHA ORBIS. Nestled amidst the dynamic cityscape, SOBHA ORBIS emerges as an emblem of refined living, beckoning those who crave the pinnacle of sophistication.

From its sleek architectural design to its sumptuous interior finishes, every facet of SOBHA ORBIS is meticulously curated to evoke a timeless aura of luxury. Here, indulge in a realm where extravagance knows no limits, where each amenity is tailored to fulfill your every desire, and where every moment exudes a palpable sense of grandeur.

Welcome to SOBHA ORBIS, where luxury finds its truest expression.

LUXURY BUILT AROUND YOU

Welcome to the epitome of urban living in Motor City, Dubai – where luxury meets convenience at every turn. Our premium 3 tower luxury apartments stand as a jewel in the crown of this vibrant new community.

1, 1.5 AND 2 BED HOMES WITH AREA RANGE OF **545 SQ. FT. - 988 SQ. FT.**





INDULGE IM N LIFESTYLE THAT TRANSCENDS THE ORDINARY Our meticulously crafted apartments exude sophistication and elegance, offering a lifestyle that transcends the ordinary. From sleek contemporary design to lavish finishes, every detail has been curated to indulge your senses and elevate your living experience.

PREMIER AMENITIES YOUR FINGERTIPS

Experience unparalleled convenience with access to the latest amenities right at your doorstep. Whether you crave rejuvenation or recreation, our community offers a wealth of options to cater to your every need. Dive into the refreshing waters of our resort-style pool, unwind in the serene ambiance of our landscaped gardens, or stay active in our state-of-the-art fitness center – all within walking distance from your home.



THE GRANDEUR OF TIMELESS ELEGANCE





INDOOR AND OUTDOOR AMENITIES



SEAMLESS CONNECTIVITY

Lies at the heart of our community. With a proposed metro station adjacent to the tower, exploring the vibrant city of Dubai has never been easier. Sobha Orbis conveniently located just minutes away from both Mohammed bin Zayed Road and Al Qudra Road, ensuring easy accessibility to key destinations. Whether you're commuting to work or exploring the city's countless attractions, enjoy effortless access to everything Dubai has to offer, right from your doorstep.



AMENITIES



Resort Style Pool

Lazy River

Beach Edge

Jacuzzi

Pool Deck with Day Beds

Aquatic Aerobics

Water Polo/ Voleyball

Cabana Shade

Outdoor Showers

Swimming Pool with Indoor Changing Room/ Shower/ Toilets

2 BBQ Areas

3 Kids Pool

Beach Edge

Pool Deck with Day Beds

Toddler Splash Pad

Water Features

Club House

Racquet Club - with Squash
Courts, Badminton Courts, Padel
Tennis Courts, Volleybal Court,

Basketball Court

Pétanque/Boulee Fields

Landscaped Garden

6 Yoga Zone

Meditation Zone

Beach Volley Ball

Outdoor Jungle Gym

10 Open Lawn

III Hammock Garden

12 Pingpong Tables

13 Giant Chess

14 Walking Paths

SITE PLAN



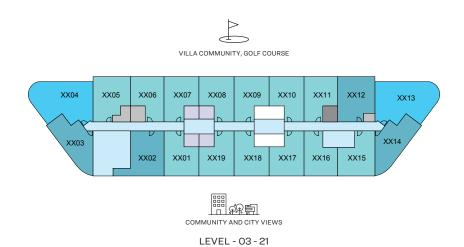


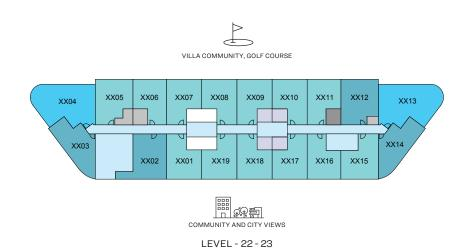


TOWER AFLOOR AND UNIT PLANS



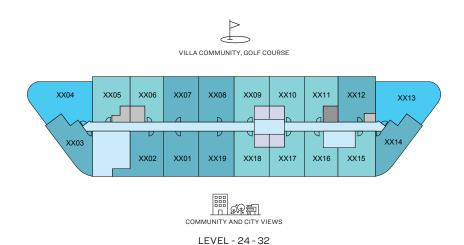


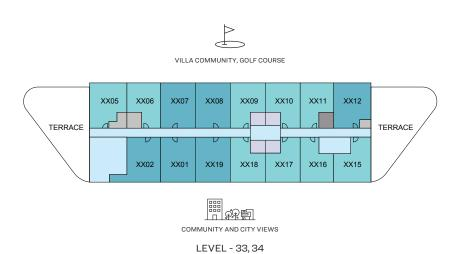














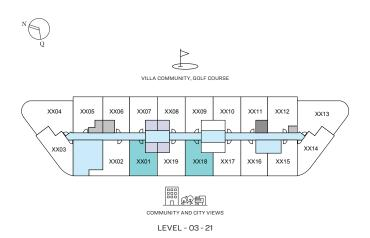
TYPE A (with balcony)

TOTAL SALEABLE AREA

SUITE RANGE = 490.94 SQ.FT. - 493.09 SQ.FT. BALCONY = 54.14 SQ.FT.

TOTAL RANGE = 545.08 SQ.FT. - 547.23 SQ.FT.





XX05 XXN6 XX08 XXN9 XX10 XX11 XX12 XX13 XX14 XX19 XX17 XX16 XX01 XX18 XX15 LEVEL - 24 - 32

XX05 XX06 XX07 XXN8 XXN9 XX10 XX11 XX12 XX13 XX04 XX14 XX15 XX01 XX19 XX18 XX17 XX16

LEVEL - 22 - 23

VILLA COMMUNITY, GOLF COURSE

VILLA COMMUNITY, GOLF COURSE

XX05 XX06 XX07 XX08 XX09 XX10 XX11 XX12

TERRACE

XX02 XX01 XX19 XX18 XX17 XX16 XX15

COMMUNITY AND CITY VIEWS

LEVEL - 33, 34

List of unit numbers with this unit plan:

VIEWS

Amenities

A318, A418, A518, A618, A718, A818, A918, A1018, A1118, A1218, A1318, A1418, A1518, A1618, A1718, A1818, A1918, A2018, A2018,

Community, City View

A501, A601, A701, A801, A901, A1001, A1101, A1201, A1301, A1401, A1501, A1601, A1701, A1801, A1901, A2118, A2201, A2218, A2301, A2318, A2418, A2518, A2618, A2718, A2818, A2918, A3018, A3118, A3218, A3418

Street View

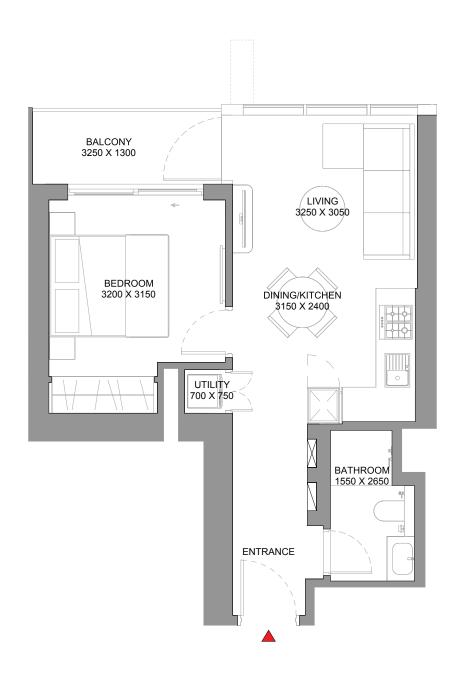
A301, A401

TYPE A (with balcony)

TOTAL SALEABLE AREA

SUITE RANGE = 490.94 SQ.FT. - 493.09 SQ.FT. BALCONY = 54.14 SQ.FT.

TOTAL RANGE = 545.08 SQ.FT. - 547.23 SQ.FT.



List of unit numbers with this unit plan:

VIEWS

Amenities

A318, A418, A518, A618, A718, A818, A918, A1018, A1118, A1218, A1318, A1418, A1518, A1618, A1718, A1818, A1918, A2018, A2018,

Community, City View

A501, A601, A701, A801, A901, A1001, A1101, A1201, A1301, A1401, A1501, A1601, A1701, A1801, A1901, A2118, A2201, A2218, A2301, A2318, A2418, A2518, A2618, A2718, A2818, A2918, A3018, A3118, A3218, A3418

Street View

A301, A401

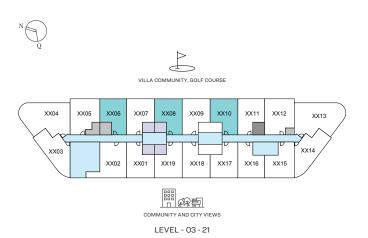


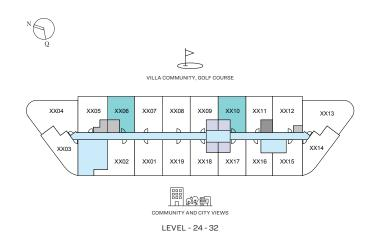
TYPE A (with balcony) VARIANT 1

TOTAL SALEABLE AREA

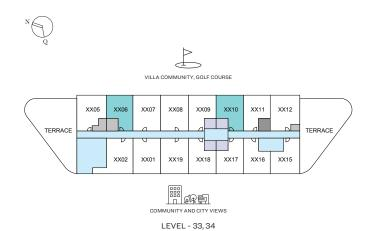
SUITE RANGE = 486.96 SQ.FT. - 490.40 SQ.FT. BALCONY = 56.51 SQ.FT. TOTAL RANGE = 543.47 SQ.FT. - 546.91 SQ.FT.

UNIT





XX06 XX07 XXN8 XXN9 XX10 XX11 XX12 XX13 XX04 XX14 XX19 XX18 XX15 XX01 XX17 XX16 LEVEL - 22 - 23



List of unit numbers with this unit plan:

VIEWS

Street View

A306, A308, A310, A406, A408, A410

Villa Community, Golf Course

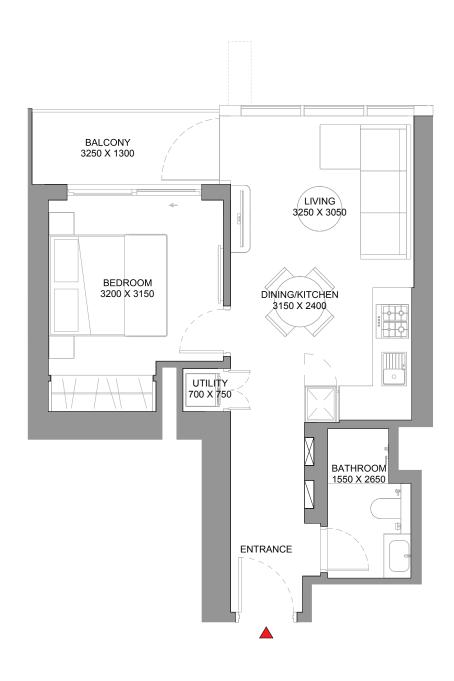
A506, A508, A510, A606, A608, A610, A706, A708, A710, A806, A808, A810, A906, A908, A910, A1006, A1008, A1010, A1106, A1108, A1110, A1206, A1208, A1210, A1306, A1308, A1310, A1406, A1408, A1410, A1506, A1508, A1510, A1606, A1608, A1610, A1706, A1708, A1710, A1806, A1808, A1810, A1906, A1908, A1910, A2006, A2008, A2010, A2106, A2108, A2110, A2206, A2208, A2210, A2306, A2308, A2310, A2406, A2410, A2506, A2510, A2606, A2610, A2706, A2710, A2806, A2810, A2906, A2910, A3006, A3010, A3106, A3110, A3206, A3210, A3306, A3310, A3406, A3410

TYPE A (with balcony) VARIANT 1

TOTAL SALEABLE AREA

SUITE RANGE = 486.96 SQ.FT. - 490.40 SQ.FT. BALCONY = 56.51 SQ.FT.

TOTAL RANGE = 543.47 SQ.FT. - 546.91 SQ.FT.



List of unit numbers with this unit plan:

VIEWS

Street View

A306, A308, A310, A406, A408, A410

Villa Community, Golf Course

A506, A508, A510, A606, A608, A610, A706, A708, A710, A806, A808, A810, A906, A908, A910, A1006, A1008, A1010, A1106, A1108, A1110, A1206, A1208, A1210, A1306, A1308, A1310, A1406, A1408, A1410, A1506, A1508, A1510, A1606, A1608, A1610, A1706, A1708, A1710, A1806, A1808, A1810, A1906, A1908, A1910, A2006, A2008, A2010, A2106, A2108, A2110, A2206, A2208, A2210, A2306, A2308, A2310, A2406, A2410, A2506, A2510, A2606, A2610, A2706, A2710, A2806, A2810, A2906, A2910, A3006, A3010, A3106, A3110, A3206, A3210, A3306, A3310, A3406, A3410

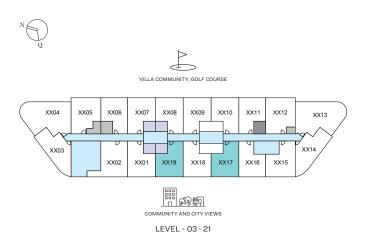


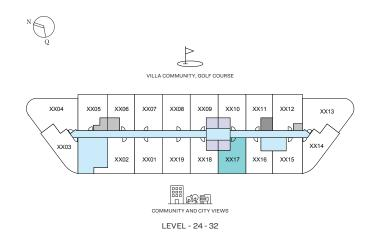
TYPE B (with balcony)

TOTAL SALEABLE AREA

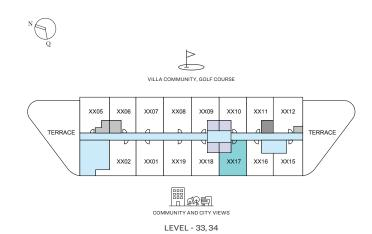
SUITE = 491.16 SQ.FT. BALCONY = 54.14 SQ.FT. TOTAL = 545.30 SQ.FT.

UNIT





XX05 XX06 XX07 XXN8 XXN9 XX10 XX11 XX12 XX13 XX04 XX14 XX15 XX01 XX19 XX18 XX17 XX16 LEVEL - 22 - 23



List of unit numbers with this unit plan:

VIEWS

Amenities

A317, A319, A417, A419, A517, A519, A617, A619, A717, A719, A817, A819, A917, A919, A1017, A1019, A1117, A1119, A1217, A1219, A1317, A1319, A1417, A1419, A1517, A1519, A1617, A1619, A1717, A1719, A1817, A1819, A1917, A1919, A2017

Community, City View

A2117, A2217, A2219, A2317, A2319, A2417, A2517, A2617, A2717, A2817, A2917, A3017, A3117, A3217, A3317, A3417

TYPE B (with balcony)

TOTAL SALEABLE AREA

SUITE = 491.16 SQ.FT. BALCONY = 54.14 SQ.FT. TOTAL = 545.30 SQ.FT.





List of unit numbers with this unit plan:

VIEWS

Amenities

A317, A319, A417, A419, A517, A519, A617, A619, A717, A719, A817, A819, A917, A919, A1017, A1019, A1117, A1119, A1217, A1219, A1317, A1319, A1417, A1419, A1517, A1519, A1617, A1619, A1717, A1719, A1817, A1819, A1917, A1919, A2017

Community, City View

A2117, A2217, A2219, A2317, A2319, A2417, A2517, A2617, A2717, A2817, A2917, A3017, A3117, A3217, A3317, A3417



TYPE B (with balcony) VARIANT 1


TOTAL SALEABLE AREA

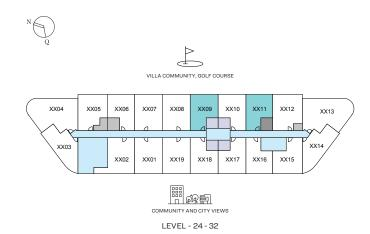
SUITE RANGE =490.40 SQ.FT. - 490.62 SQ.FT.

BALCONY = 56.51 SQ.FT.

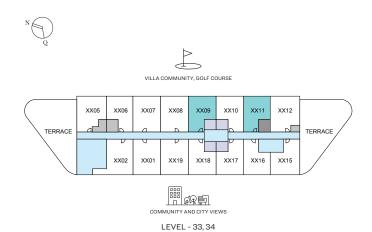
TOTAL RANGE = 546.91 SQ.FT. - 547.13 SQ.FT.

UNIT





XX05 XX06 XX07 XXN8 XXN9 XX10 XX11 XX12 XX13 XX04 XX14 XX19 XX18 XX15 XX01 XX17 XX16 LEVEL - 22 - 23



List of unit numbers with this unit plan:

VIEWS

Street View

A307, A309, A311, A407, A409, A411

Villa Community, Golf Course

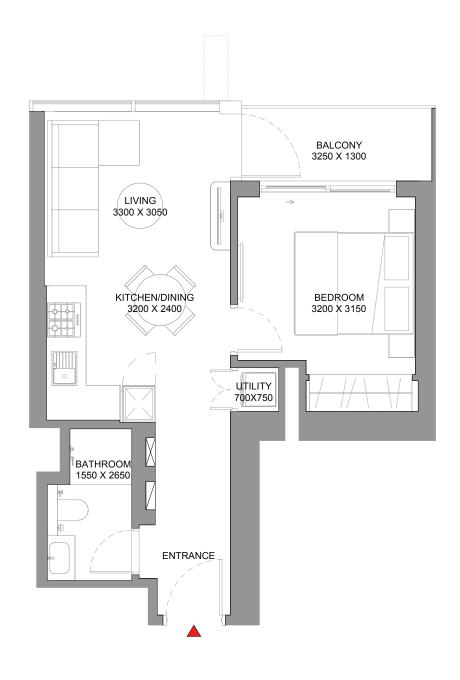
A507, A509, A511, A607, A609, A611, A707, A709, A711, A807, A809, A811, A907, A909, A911, A1007, A1009, A1011, A1107, A1109, A1111, A1207, A1209, A1211, A1307, A1309, A1311, A1407, A1409, A1411, A1507, A1509, A1511, A1607, A1609, A1611, A1707, A1709, A1711, A1807, A1809, A1811, A1907, A1909, A1911, A2007, A2009, A2011, A2107, A2109, A2111, A2207, A2209, A2211, A2307, A2309, A2311, A2409, A2411, A2509, A2511, A2609, A2611, A2709, A2711, A2809, A2811, A2909, A2911, A3009, A3011, A3109, A3111, A3209, A3211, A3309, A3311, A3409, A3411

Disclaimer: 1. All dimensions are in metric, measured to wall finishes. 2. All materials, dimensions & drawings are approximate. 3. Information is subject to change without notice, at developer's absolute discretion. 4. Actual area may vary from the stated area. 5. Drawing are not to scale. 6. All images used are for illustrative purpose only and do not represent the actual size, features, specifications, fittings and furnishings. 7. The developer reserves the right to make revisions/ alterations, at its absolute discretion, without any liability whatsoverer.

TYPE B (with balcony) VARIANT 1

TOTAL SALEABLE AREA

SUITE RANGE =490.40 SQ.FT. - 490.62 SQ.FT. BALCONY = 56.51 SQ.FT. TOTAL RANGE = 546.91 SQ.FT. - 547.13 SQ.FT.



List of unit numbers with this unit plan:

VIEWS

Street View

A307, A309, A311, A407, A409, A411

Villa Community, Golf Course

A507, A509, A511, A607, A609, A611, A707, A709, A711, A807, A809, A811, A907, A909, A911, A1007, A1009, A1011, A1107, A1109, A1111, A1207, A1209, A1211, A1307, A1309, A1311, A1407, A1409, A1411, A1507, A1509, A1511, A1607, A1609, A1611, A1707, A1709, A1711, A1807, A1809, A1811, A1907, A1909, A1911, A2007, A2009, A2011, A2107, A2109, A2111, A2207, A2209, A2211, A2307, A2309, A2311, A2409, A2411, A2509, A2511, A2609, A2611, A2709, A2711, A2809, A2811, A2909, A2911, A3009, A3011, A3109, A3111, A3209, A3211, A3309, A3311, A3409, A3411

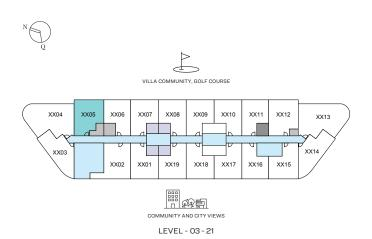


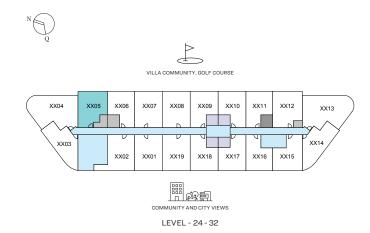
TYPE C (with store room + balcony)

TOTAL SALEABLE AREA

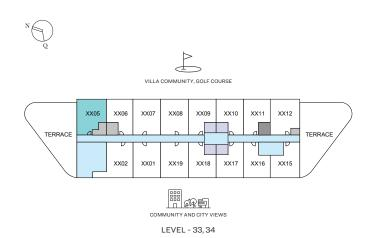
SUITE = 524.31 SQ.FT. BALCONY = 56.51 SQ.FT. TOTAL = 580.82 SQ.FT.

UNIT





XX06 XX07 XXN8 XXN9 XX10 XX11 XX12 XX13 XX04 XX14 XX15 XX01 XX19 XX18 XX17 XX16 LEVEL - 22 - 23



List of unit numbers with this unit plan:

VIEWS

Street View A305, A405

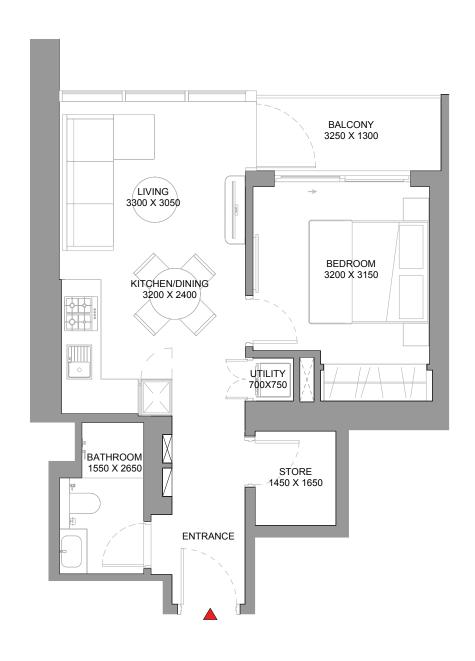
Villa Community, Golf Course

A505, A605, A705, A805, A905, A1105, A1305, A1405, A1505, A1605, A1705, A1805, A1905, A2105, A2205, A2305, A2505, A2605, A2705, A2805, A2905, A3105, A3205, A3305, A3405

TYPE C (with store room + balcony)

TOTAL SALEABLE AREA

SUITE = 524.31 SQ.FT. BALCONY = 56.51 SQ.FT. TOTAL = 580.82 SQ.FT.



List of unit numbers with this unit plan:

VIEWS

Street View A305, A405

Villa Community, Golf Course

A505, A605, A705, A805, A905, A1105, A1305, A1405, A1505, A1605, A1705, A1805, A1905, A2105, A2205, A2305, A2505, A2605, A2705, A2805, A2905, A3105, A3205, A3305, A3405

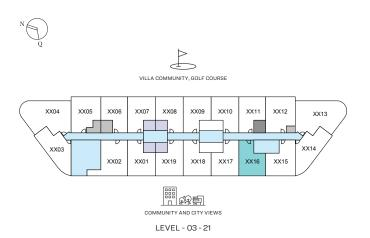


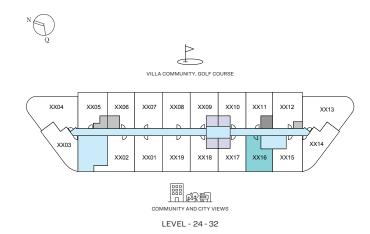
TYPE D (with balcony)

TOTAL SALEABLE AREA

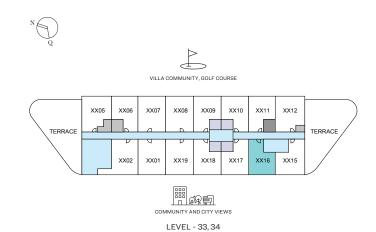
SUITE = 484.27 SQ.FT. BALCONY = 54.14 SQ.FT. TOTAL = 538.41 SQ.FT.

UNIT





XX05 XX06 XX07 XXN8 XXN9 XX10 XX11 XX12 XX13 XX04 XX14 XX15 XX01 XX19 XX18 XX17 XX16 LEVEL - 22 - 23



List of unit numbers with this unit plan:

VIEWS

Amenities

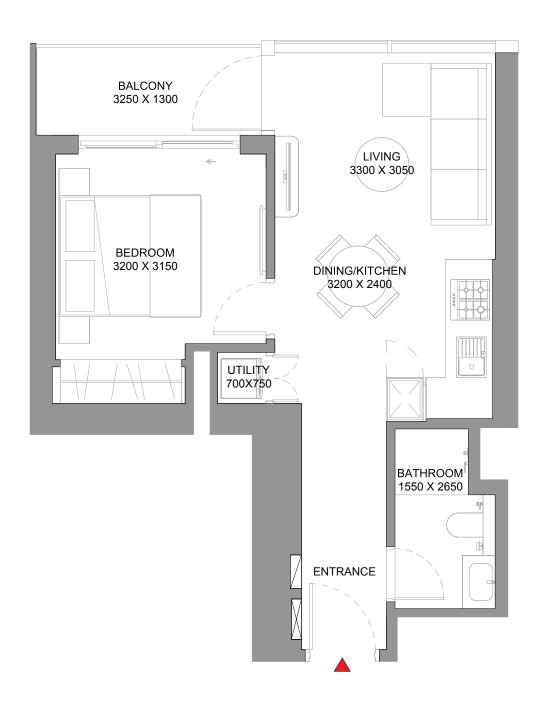
A316, A416, A516, A616, A716, A816, A916, A1016, A1116, A1216, A1316, A1416, A1516, A1616, A1716, A1816, A1916, A2016

Community, City View

A2116, A2216, A2316, A2416, A2516, A2616, A2716, A2816, A2916, A3016, A3116, A3216, A3316, A3416

TYPE D (with balcony)

SUITE = 484.27 SQ.FT. BALCONY = 54.14 SQ.FT. TOTAL = 538.41 SQ.FT.



List of unit numbers with this unit plan:

VIEWS

Amenitie

A316, A416, A516, A616, A716, A816, A916, A1016, A1116, A1216, A1316, A1416, A1516, A1616, A1716, A1816, A1916, A2016

Community, City View

A2116, A2216, A2316, A2416, A2516, A2616, A2716, A2816, A2916, A3016, A3116, A3216, A3316, A3416, A3416,




TYPE E (with balcony)

TOTAL SALEABLE AREA


SUITE = 485.56 SQ.FT. BALCONY = 54.14 SQ.FT. TOTAL = 539.70 SQ.FT.

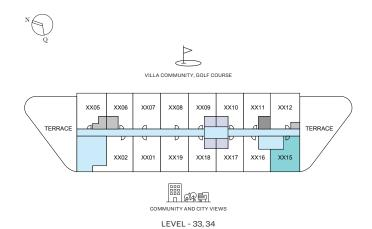
UNIT



XX05 XXN6 XX08 XXN9 XX10 XX11 XX12 XX13 XX14 XX19 XX17 XX16 XX15 XX01 XX18

LEVEL - 24 - 32





List of unit numbers with this unit plan:

VIEWS

Amenities

A315, A415, A515, A615, A715, A815, A915, A1015, A1115, A1215, A1315, A1415, A1515, A1615, A1715, A1815, A1915, A2015, A1115, A1115,

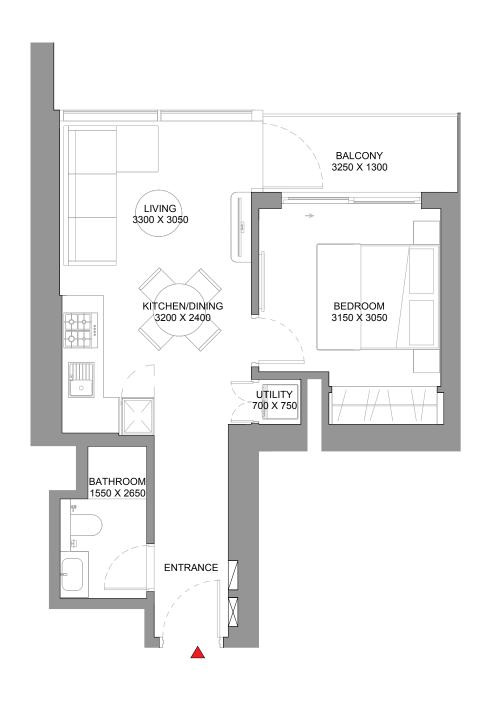
Community, City View

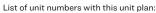
A2115, A2215, A2315, A2415, A2515, A2615, A2715, A2815, A2915, A3015, A3115, A3215, A3315, A3415

TYPE E (with balcony)

TOTAL SALEABLE AREA

SUITE = 485.56 SQ.FT. BALCONY = 54.14 SQ.FT. TOTAL = 539.70 SQ.FT.





VIEWS

Amenities

A315, A415, A515, A615, A715, A815, A915, A1015, A1115, A1215, A1315, A1415, A1515, A1615, A1715, A1815, A1915, A2015, A2015,

Community, City View

A2115, A2215, A2315, A2415, A2515, A2615, A2715, A2815, A2915, A3015, A3115, A3215, A3315, A3415, A3215, A3215,

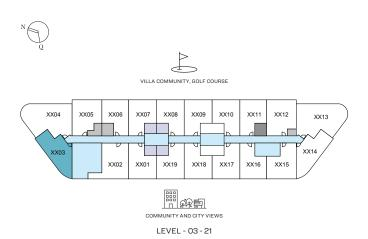


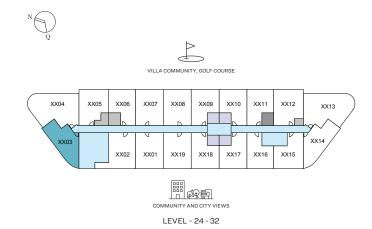
TYPE A (with study room + balcony)

TOTAL SALEABLE AREA

SUITE = 609.02 SQ.FT. BALCONY = 61.78 SQ.FT. TOTAL = 670.80 SQ.FT.

UNIT





XX05 XX06 XX07 XX08 XXN9 XX10 XX11 XX12 XX13 XX04 XX14 XX15 XX01 XX19 XX18 XX17 XX16 LEVEL - 22 - 23

List of unit numbers with this unit plan:

VIEWS

Street View A303, A403

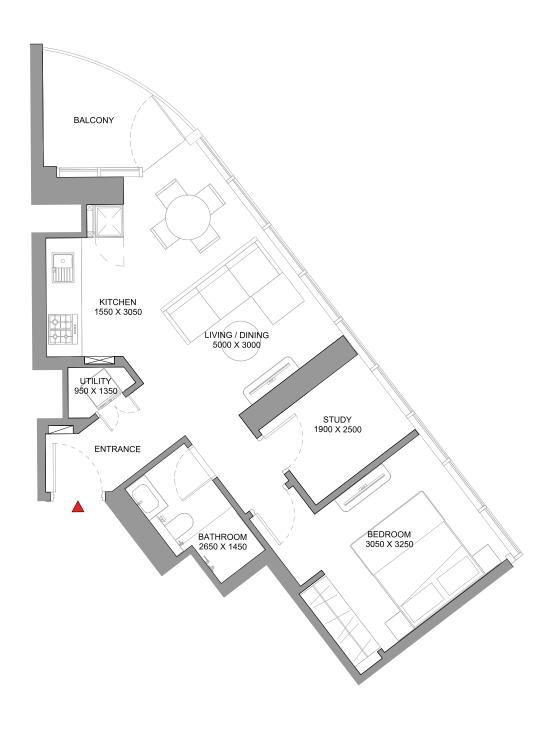
Community, City View

A503, A603, A703, A803, A903, A1003, A1103, A1203, A1303, A1403, A1503, A1603, A1703, A1803, A1903, A2003, A2103, A2203, A2303, A2403, A2503, A2603, A2703, A2803, A2903, A3003, A3103, A3203

TYPE A (with study room + balcony)

TOTAL SALEABLE AREA

SUITE = 609.02 SQ.FT. BALCONY = 61.78 SQ.FT. TOTAL = 670.80 SQ.FT.



List of unit numbers with this unit plan:

VIEWS

Street View A303, A403

Community, City View

A503, A603, A703, A803, A903, A1003, A1103, A1203, A1303, A1403, A1503, A1603, A1703, A1803, A1903, A2003, A2103, A2203, A2303, A2403, A2503, A2603, A2703, A2803, A2903, A3003, A3103, A3203

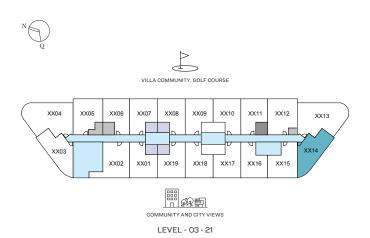


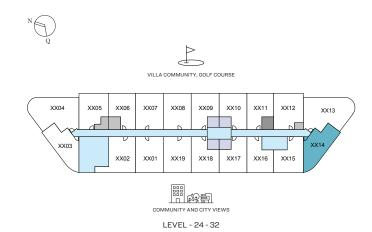
TYPE B (with study room + balcony)

TOTAL SALEABLE AREA

SUITE = 605.25 SQ.FT. BALCONY = 61.78 SQ.FT. TOTAL = 667.03 SQ.FT.

UNIT





XX05 XX06 XX07 XX08 XXN9 XX10 XX11 XX12 XX13 XX04 XX14 XX15 XX01 XX19 XX18 XX17 XX16 LEVEL - 22 - 23

List of unit numbers with this unit plan:

VIEWS

Amenities

A314, A414, A514, A614, A714, A814, A914, A1014, A1114, A1214, A1314, A1414, A1514, A1614, A1714, A1814, A1914, A2014

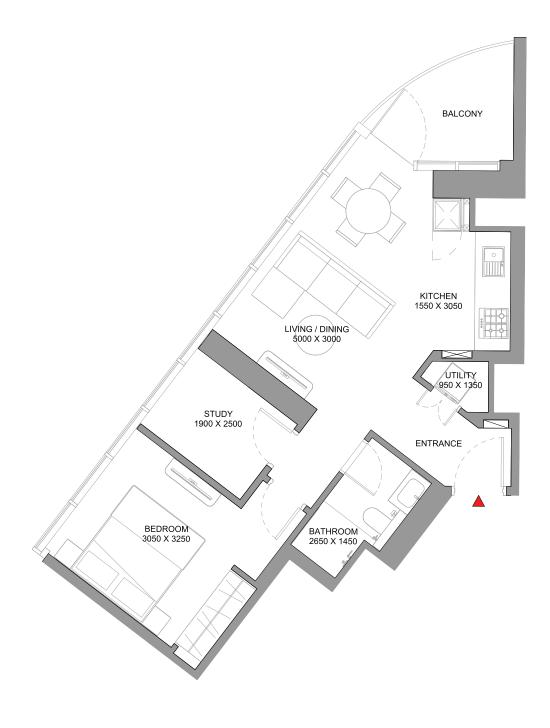
Community, City View

A2114, A2214, A2314, A2414, A2514, A2614, A2714, A2814, A2914, A3014, A3114, A3214

TYPE B (with study room + balcony)

TOTAL SALEABLE AREA

SUITE = 605.25 SQ.FT. BALCONY = 61.78 SQ.FT. TOTAL = 667.03 SQ.FT.





List of unit numbers with this unit plan:

VIEWS

Amenities

A314, A414, A514, A614, A714, A814, A914, A1014, A1114, A1214, A1314, A1414, A1514, A1614, A1714, A1814, A1914, A2014

Community, City View

A2114, A2214, A2314, A2414, A2514, A2614, A2714, A2814, A2914, A3014, A3114, A3214

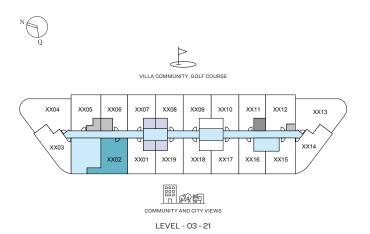
Disclaimer: 1. All dimensions are in metric, measured to wall finishes. 2. All materials, dimensions & drawings are approximate. 3. Information is subject to change without notice, at developer's absolute discretion. 4. Actual area may vary from the stated area. 5. Drawing are not to scale. 6. All images used are for illustrative purpose only and do not represent the actual size, features, specifications, fittings and furnishings. 7. The developer reserves the right to make revisions/ alterations, at its absolute discretion, without any liability whatsoverer.

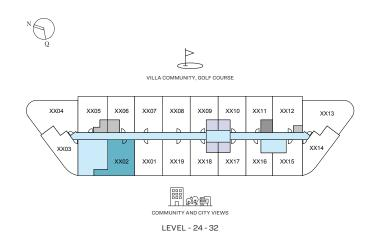
TYPE C (with store/study room, powder room + balcony)

TOTAL SALEABLE AREA

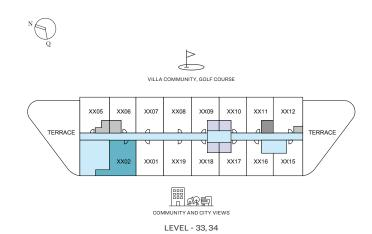
SUITE = 597.40 SQ.FT. BALCONY = 99.78 SQ.FT. TOTAL = 697.18 SQ.FT.

UNIT





XX06 XX07 XXN8 XXN9 XX10 XX11 XX12 XX13 XX04 XX14 XX15 XX01 XX19 XX18 XX17 XX16 LEVEL - 22 - 23



List of unit numbers with this unit plan:

VIEWS

Street View A302, A402

Community, City View

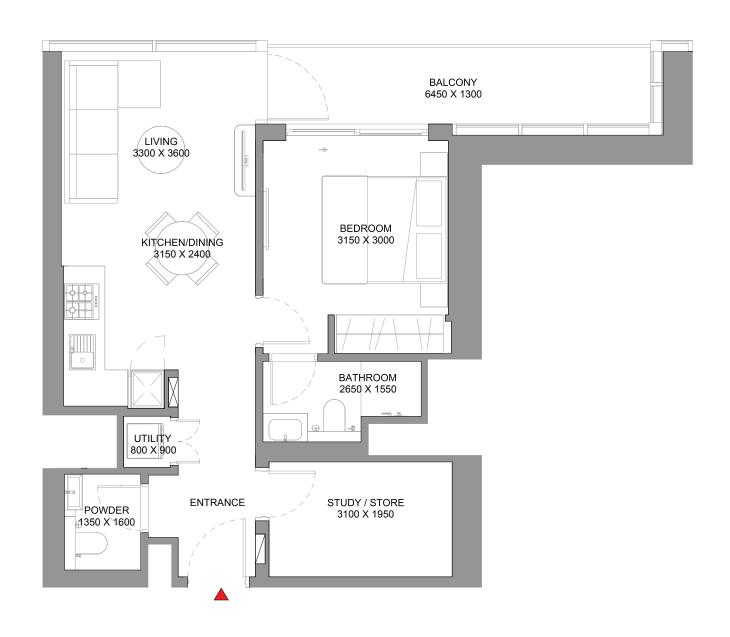
A502, A602, A702, A802, A902, A1002, A1102, A1202, A1302, A1402, A1502, A1602, A1702, A1802, A1902, A2202, A2302, A2402, A2502, A2602, A2702, A2802, A2902, A3002, A3102, A3202, A3302, A3402

1.0 DEDITOOM ATTAINENT

TYPE C (with store/study room, powder room + balcony)

TOTAL SALEABLE AREA

SUITE = 597.40 SQ.FT. BALCONY = 99.78 SQ.FT. TOTAL = 697.18 SQ.FT.



List of unit numbers with this unit plan:

VIEWS

Street View A302, A402

Community, City View

A502, A602, A702, A802, A902, A1002, A1102, A1202, A1302, A1402, A1502, A1602, A1702, A1802, A1902, A2202, A2302, A2402, A2502, A2602, A2702, A2802, A2902, A3002, A3102, A3202, A3302, A3402

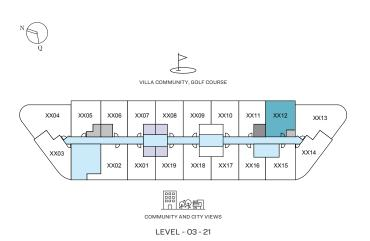


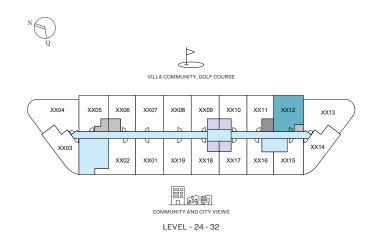
TYPE D (with store/study room, powder room + balcony)

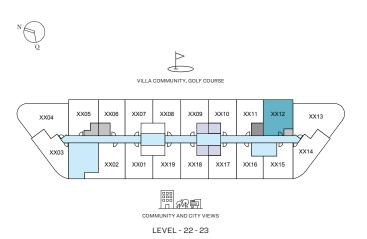
TOTAL SALEABLE AREA

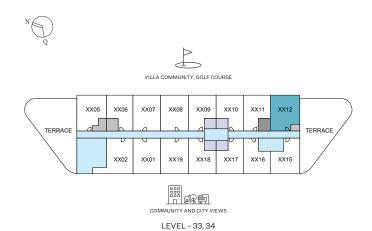
SUITE = 567.47 SQ.FT. BALCONY = 56.51 SQ.FT. TOTAL = 623.98 SQ.FT.











List of unit numbers with this unit plan:

VIEWS

Street View A312, A412

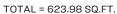
Villa Community, Golf Course

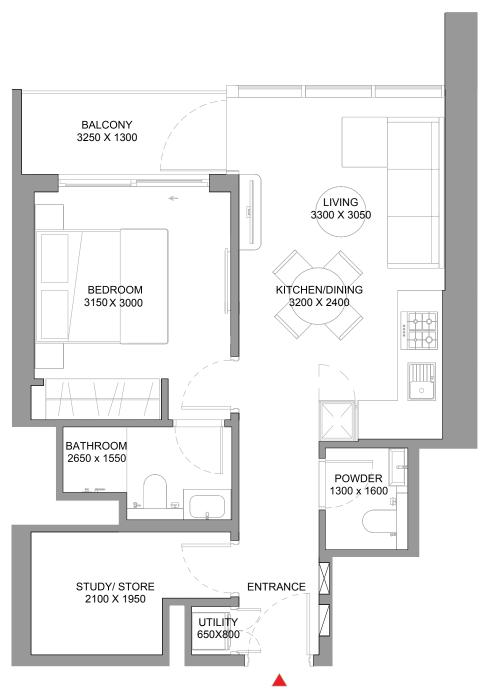
A512, A612, A712, A812, A912, A1012, A1112, A1212, A1312, A1412, A1512, A1612, A1712, A1812, A1912, A2012, A2112, A2212, A2312, A2412, A2512, A2612, A2712, A2812, A2912, A3012, A3112, A3212, A3312, A3412

TOTAL SALEABLE AREA

TYPE D (with store/study room, powder room + balcony)

SUITE = 567.47 SQ.FT. BALCONY = 56.51 SQ.FT.





List of unit numbers with this unit plan:

VIEWS

Street View A312, A412

Villa Community, Golf Course

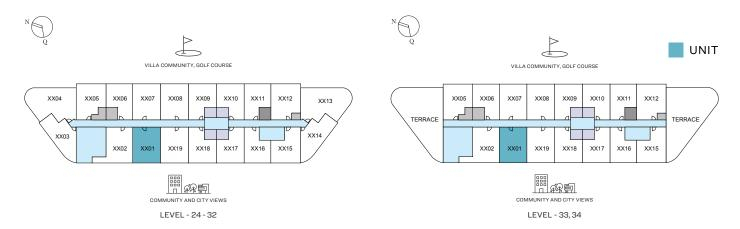
A512, A612, A712, A812, A912, A1012, A1112, A1212, A1312, A1412, A1512, A1612, A1712, A1812, A1912, A2012, A2112, A2212, A2312, A2412, A2512, A2612, A2712, A2812, A2912, A3012, A3112, A3212, A3312, A3412

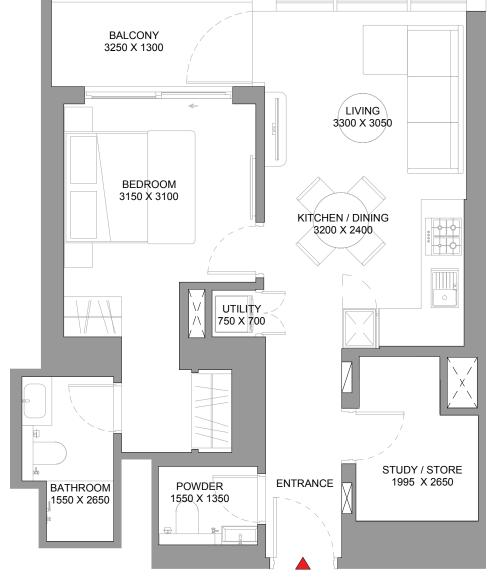


TOTAL SALEABLE AREA

TYPE E (with store/study room, powder room + balcony)

SUITE = 617.42 SQ.FT. BALCONY = 55.54 SQ.FT. TOTAL = 672.96 SQ.FT.







List of unit numbers with this unit plan:

VIEWS

Community, City View

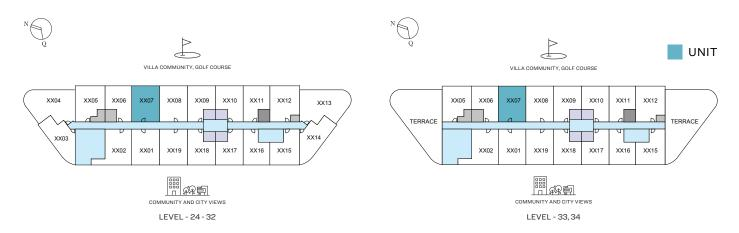
A2401, A2501, A2601, A2701, A2801, A2901, A3001, A3101, A3201, A3301, A3401

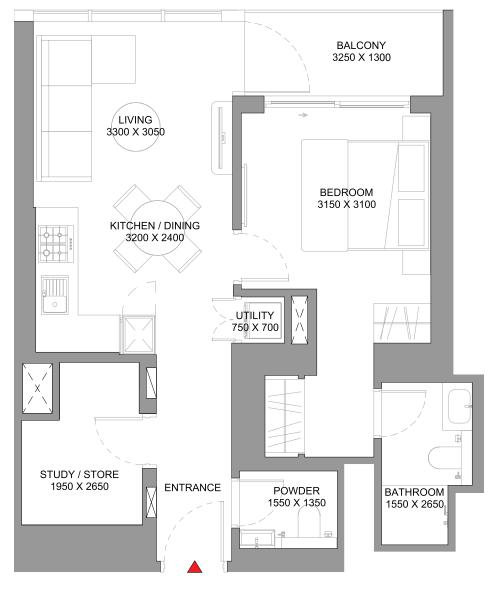
Disclaimer: 1. All dimensions are in metric, measured to wall finishes. 2. All materials, dimensions & drawings are approximate. 3. Information is subject to change without notice, at developer's absolute discretion. 4. Actual area may vary from the stated area. 5. Drawing are not to scale. 6. All images used are for illustrative purpose only and do not represent the actual size, features, specifications, fittings and furnishings. 7. The developer reserves the right to make revisions/ alterations, at its absolute discretion, without any liability whatsoverer.

TOTAL SALEABLE AREA

TYPE F (with store/study room, powder room + balcony)

SUITE = 617.53 SQ.FT. BALCONY = 55.54 SQ.FT. TOTAL = 673.07 SQ.FT.







List of unit numbers with this unit plan:

VIEWS

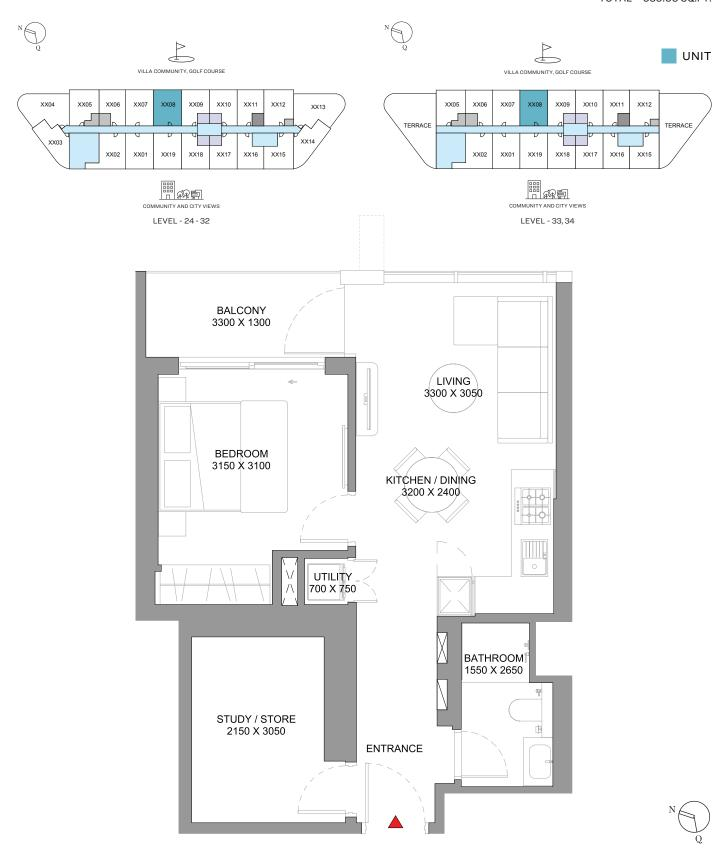
Villa Community, Golf Course

A2407, A2507, A2607, A2707, A2807, A2907, A3007. A3107, A3207, A3307, A3407

TOTAL SALEABLE AREA

TYPE G (with store/study room, powder room + balcony)

SUITE = 583.51 SQ.FT. BALCONY = 55.54 SQ.FT. TOTAL = 639.05 SQ.FT.



List of unit numbers with this unit plan:

VIEWS

Villa Community, Golf Course

A2408, A2508, A2608, A2708, A2808, A2908, A3008, A3108, A3208, A3308, A3408

TOTAL SALEABLE AREA

TYPE H (with store/study room, powder room + balcony)

SUITE = 583.51 SQ.FT. BALCONY = 55.54 SQ.FT. TOTAL = 639.05 SQ.FT.



List of unit numbers with this unit plan:

VIEWS

Community, City View

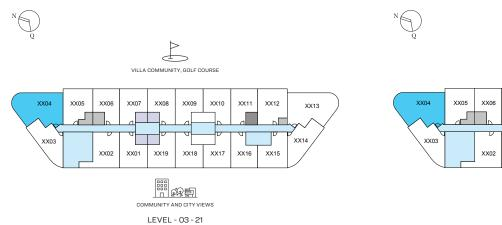
A2419, A2519, A2619, A2719, A2819, A2919, A3019, A3119, A3219, A3319, A3419

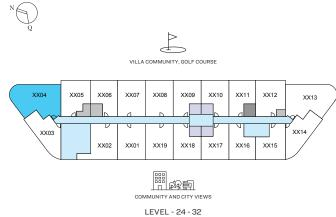
TYPE A (with external shared powder + balcony)

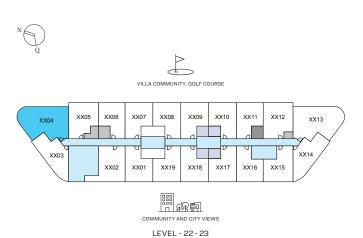
TOTAL SALEABLE AREA

SUITE = 906.32 SQ.FT. BALCONY = 78.15 SQ.FT. TOTAL = 984.47 SQ.FT.









List of unit numbers with this unit plan:

VIEWS

Street View A304, A404

180 degree views (City View, Miracle Garden, Villa Community, Golf Course)

A504, A604, A704, A804, A904, A1004, A1104, A1204, A1304, A1404, A1504, A1604, A1704, A1804, A1904, A2004, A2104, A2204, A2304, A2404, A2504, A2604, A2704, A2804, A2904, A3004, A3104, A3204

TYPE A (with external shared powder + balcony)

TOTAL SALEABLE AREA

SUITE = 906.32 SQ.FT. BALCONY = 78.15 SQ.FT. TOTAL = 984.47 SQ.FT.



List of unit numbers with this unit plan:

VIEWS

Street View A304, A404

180 degree views (City View, Miracle Garden, Villa Community, Golf Course)

A504, A604, A704, A804, A904, A1004, A1104, A1204, A1304, A1404, A1504, A1604, A1704, A1804, A1904, A2004, A2104, A2204, A2304, A2404, A2504, A2604, A2704, A2804, A2904, A3004, A3104, A3204

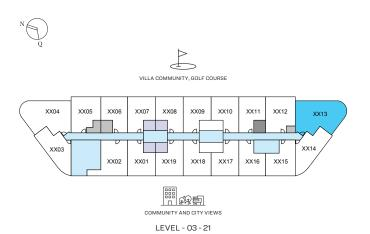


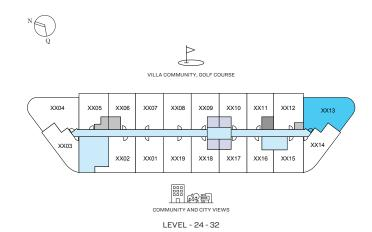
TYPE B (with external shared powder + balcony)

TOTAL SALEABLE AREA

SUITE = 910.41 SQ.FT. BALCONY = 78.04 SQ.FT. TOTAL = 988.45 SQ.FT.

UNIT





XX05 XX06 XX07 XXN8 XXN9 XX10 XX11 XX12 XX13 XX04 XX14 XX15 XX01 XX19 XX18 XX17 XX16

LEVEL - 22 - 23

List of unit numbers with this unit plan:

VIEWS

Street View A313, A413

180 degree views (Amenities, Community, Villa Community, Golf Course)

A513, A613, A713, A813, A913, A1013, A1113, A1213, A1313, A1413, A1513, A1613, A1713, A1813, A1913, A2013

180 degree views (Community, Villa Community, Golf Course)

A2113, A2213, A2313, A2413, A2513, A2613, A2713, A2813, A2913, A3013, A3113, A3213

TYPE B (with external shared powder + balcony)

TOTAL SALEABLE AREA

SUITE = 910.41 SQ.FT. BALCONY = 78.04 SQ.FT. TOTAL = 988.45 SQ.FT.



List of unit numbers with this unit plan:

VIEWS

Street View

A313, A413

180 degree views (Amenities, Community, Villa Community, Golf Course)

A513, A613, A713, A813, A913, A1013, A1113, A1213, A1313, A1413, A1513, A1613, A1713, A1813, A1913, A2013

180 degree views (Community, Villa Community, Golf Course)

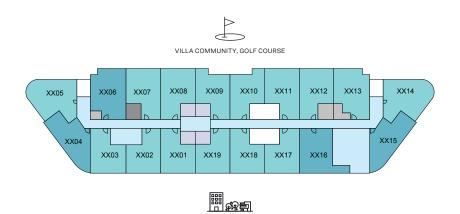
A2113, A2213, A2313, A2413, A2513, A2613, A2713, A2813, A2913, A3013, A3113, A3213



TOWER EFLOOR AND UNIT PLANS

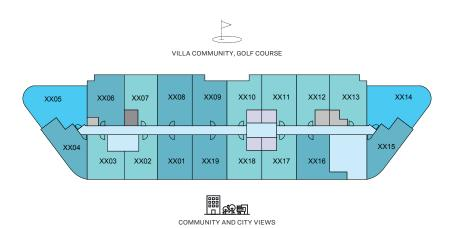






COMMUNITY AND CITY VIEWS

LEVEL - 05 - 26

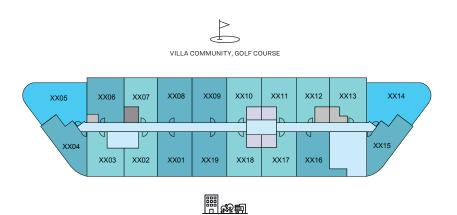


LEVEL - 28 - 32

1 BED UNIT 2 BED UNIT CIRCULATION LIFTS

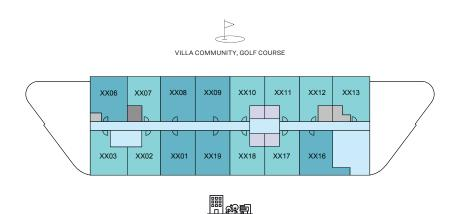
1.5 BED UNIT SERVICES GARBAGE ROOM





COMMUNITY AND CITY VIEWS

LEVEL - 33 - 44



COMMUNITY AND CITY VIEWS

LEVEL - 45 - 46

1 BED UNIT 2 BED UNIT CIRCULATION LIFTS

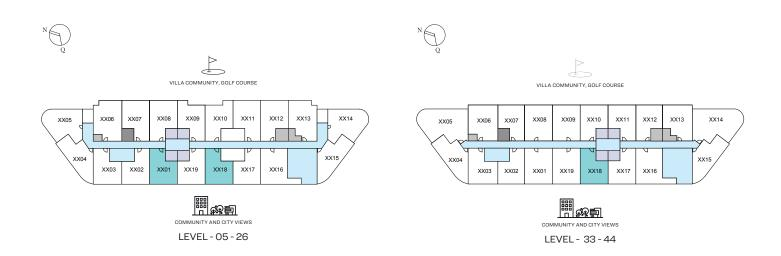
1.5 BED UNIT SERVICES GARBAGE ROOM

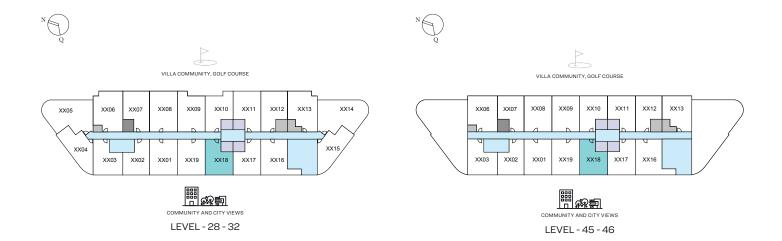
TYPE A (with balcony)

TOTAL SALEABLE AREA

SUITE RANGE = 490.19 SQ.FT. - 490.51 SQ.FT. BALCONY RANGE = 55.11 SQ.FT. - 55.54 SQ.FT. TOTAL RANGE = 545.62 SQ.FT. - 545.73 SQ.FT.







List of unit numbers with this unit plan:

VIEWS

Street View

E501, E518, E601, E618, E701, E718, E801, E818

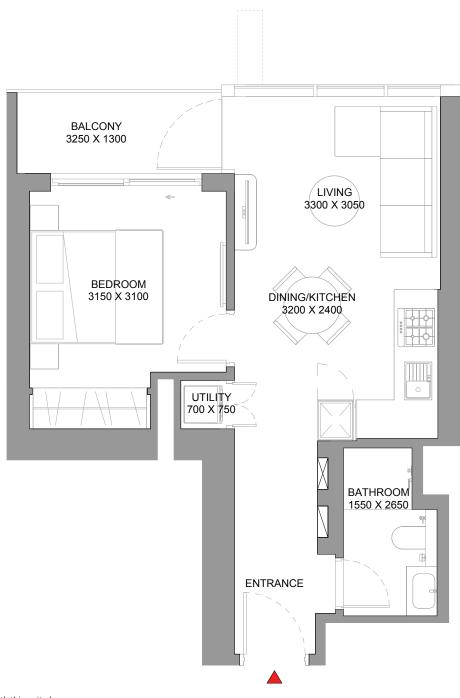
Community, City View

E901, E918, E1001, E1018, E1101, E1118, E1201, E1218, E1301, E1318, E1401, E1418, E1501, E1518, E1601, E1618, E1701, E1718, E1801, E1818, E1901, E1918, E2001, E2018, E2101, E2118, E2201, E2218, E2301, E2318, E2401, E2418, E2501, E2518, E2601, E2618, E2818, E2918, E3018, E3118, E3218, E3318, E3418, E3518, E3618, E3718, E3818, E3918, E4018, E4118, E4218, E4318, E4418, E4518, E4618

TYPE A (with balcony)

TOTAL SALEABLE AREA

SUITE RANGE = 490.19 SQ.FT. - 490.51 SQ.FT. BALCONY RANGE = 55.11 SQ.FT. - 55.54 SQ.FT. TOTAL RANGE = 545.62 SQ.FT. - 545.73 SQ.FT.



List of unit numbers with this unit plan:

VIEWS

Street View

E501, E518, E601, E618, E701, E718, E801, E818

Community, City View

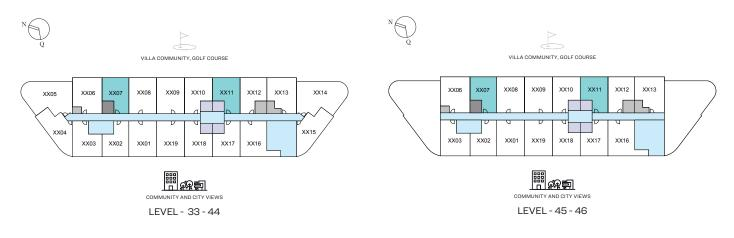
E901, E918, E1001, E1018, E1101, E1118, E1201, E1218, E1301, E1318, E1401, E1418, E1501, E1518, E1601, E1618, E1701, E1718, E1801, E1818, E1901, E1918, E2001, E2018, E2101, E2118, E2201, E2218, E2301, E2318, E2401, E2418, E2501, E2518, E2601, E2618, E2818, E2918, E3018, E3118, E3218, E3318, E3418, E3518, E3618, E3718, E3818, E3918, E4018, E4118, E4218, E4318, E4418, E4518, E4618

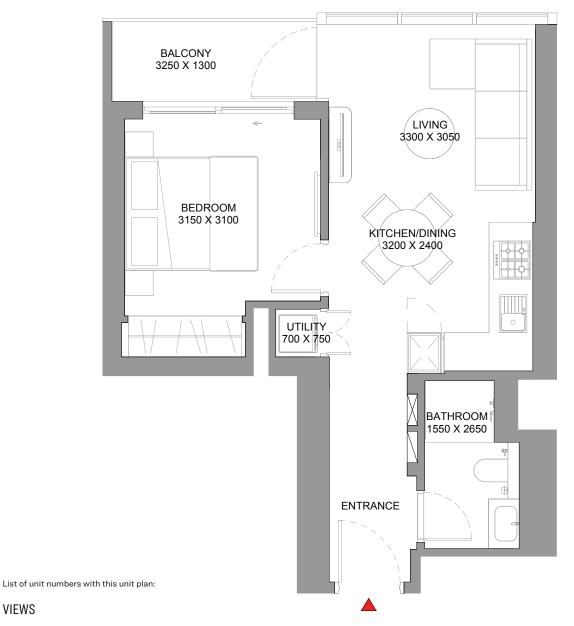


TYPE A (with balcony) VARIANT 1

TOTAL SALEABLE AREA

SUITE = 490.08 SQ.FT. BALCONY = 55.54 SQ.FT. TOTAL = 545.62 SQ.FT.







Villa community

VIEWS

E3311, E3411, E3511, E3611, E3711, E3811, E3911, E4011, E4111, E4211, E4311, E4411, E4511, E4611

Villa community, Golf Course

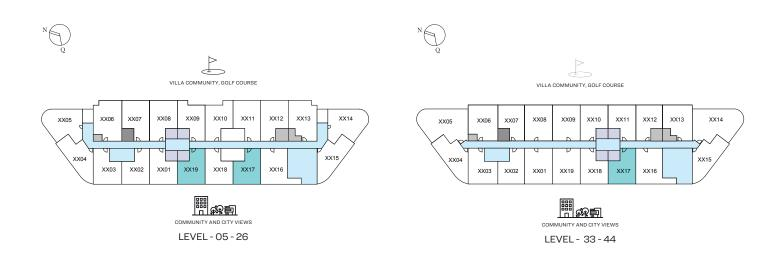
 ${\tt E3307, E3407, E3507, E3607, E3707, E3807, E3907, E4007, E4107, E4207, E4307, E4407, E4507, E4607, E460$

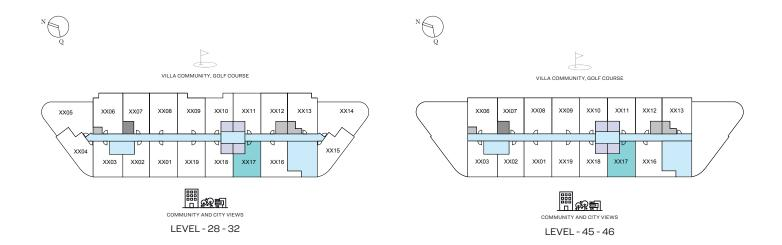
TYPE B (with balcony)

TOTAL SALEABLE AREA

SUITE RANGE = 490.51 SQ.FT. - 491.05 SQ.FT. BALCONY RANGE = 55.11 SQ.FT. - 55.54 SQ.FT. TOTAL RANGE = 545.62 SQ.FT. - 546.16 SQ.FT.







List of unit numbers with this unit plan:

VIEWS

Street View

E517, E519, E617, E619, E717, E719, E817, E819

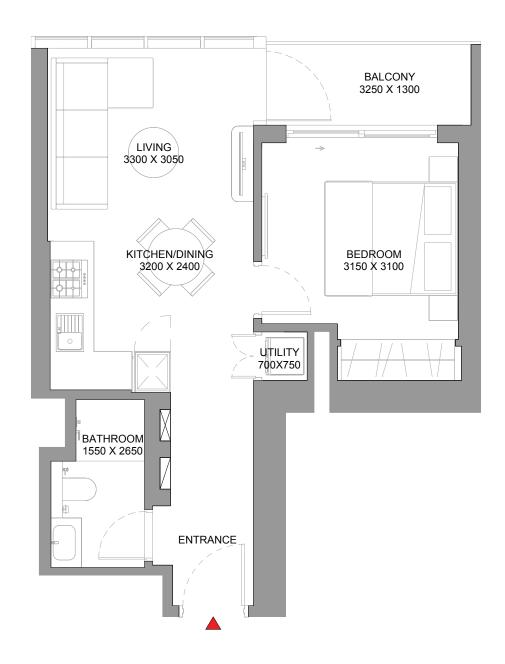
Community, City View

E917, E919, E1017, E1019, E1117, E1119, E1217, E1219, E1317, E1319, E1417, E1419, E1517, E1519, E1617, E1619, E1717, E1719, E1817, E1819, E1917, E1919, E2017, E2019, E2117, E2119, E2217, E2219, E2317, E2319, E2417, E2419, E2517, E2519, E2617, E2619, E2817, E2917, E3017, E3017, E3117, E3217, E3317, E3417, E3517, E3617, E3717, E3817, E3917, E4017, E4117, E4217, E4317, E4417, E4517, E4617

TYPE B (with balcony)

TOTAL SALEABLE AREA

SUITE RANGE = 490.51 SQ.FT. - 491.05 SQ.FT. BALCONY RANGE = 55.11 SQ.FT. - 55.54 SQ.FT. TOTAL RANGE = 545.62 SQ.FT. - 546.16 SQ.FT.



List of unit numbers with this unit plan:

VIEWS

Street View

E517, E519, E617, E619, E717, E719, E817, E819

E917, E919, E1017, E1019, E1117, E1119, E1217, E1219, E1317, E1319, E1417, E1419, E1517, E1519, E1617, E1619, E1717, E1719, E1817, E1819, E1917, E1919, E2017, E2019, E2117, E2119, E2217, E2219, E2317, E2319, E2417, E2419, E2517, E2519, E2617, E2619, E2817, E2917, E3017, E3117, E3217, E3117, E3 E3417, E3517, E3617, E3717, E3817, E3917, E4017, E4117, E4217, E4317, E4417, E4517, E4617



TYPE B (with balcony) VARIANT 1

TOTAL SALEABLE AREA

SUITE RANGE = 486.42 SQ.FT. - 490.08 SQ.FT. BALCONY = 55.54 SQ.FT.

TOTAL RANGE = 541.96 SQ.FT. - 545.62 SQ.FT.



VIEWS

Villa community

List of unit numbers with this unit plan:

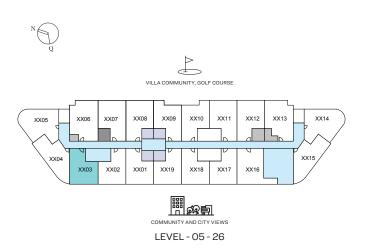
E3310, E3312, E3410, E3412, E3510, E3512, E3610, E3612, E3710, E3712, E3810, E3812, E3910, E3912, E4010, E4012, E4110, E4112, E4210, E4212, E4310, E4312, E4410, E4412, E4510, E4512, E4610, E4612


TYPE D (with balcony)

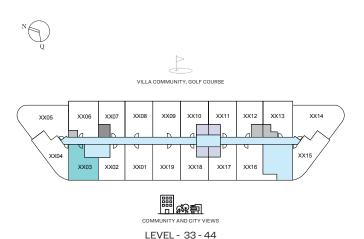
TOTAL SALEABLE AREA

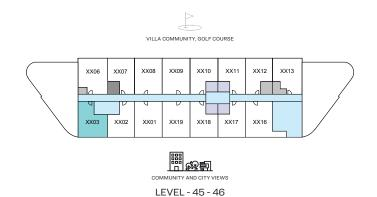
SUITE RANGE = 482.01 SQ.FT. - 482.44 SQ.FT. BALCONY RANGE = 55.11 SQ.FT. - 55.54 SQ.FT. TOTAL = 537.55 SQ.FT.











List of unit numbers with this unit plan:

VIEWS

Steet View

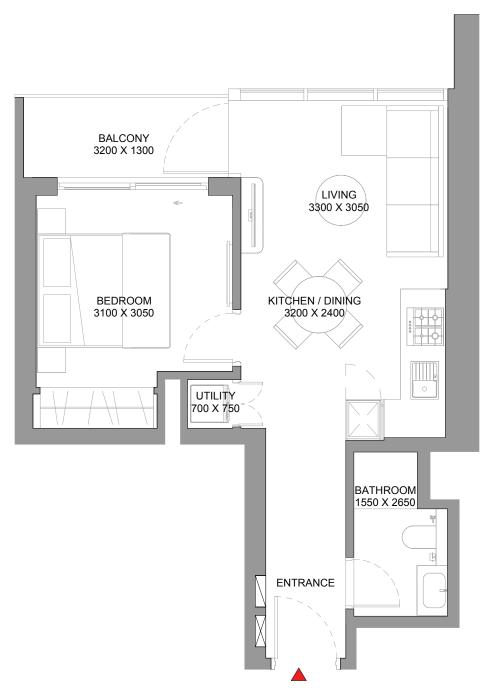
E503, E603, E703, E803

Community, City View

E903, E1003, E1103, E1203, E1303, E1403, E1503, E1603, E1703, E1803, E1903, E2003, E2103, E2203, E2303, E2403, E2503, E2603, E2803, E2903, E3003, E3103, E3203, E3403, E3403, E3503, E3603, E3703, E3803, E3903, E4003, E4103, E4203, E4203, E4403, E4503, E4603

TYPE D (with balcony)

SUITE RANGE = 482.01 SQ.FT. - 482.44 SQ.FT. BALCONY RANGE = 55.11 SQ.FT. - 55.54 SQ.FT. TOTAL = 537.55 SQ.FT.



List of unit numbers with this unit plan:

VIEWS

Steet View

E503, E603, E703, E803

Community, City View

E903, E1003, E1103, E1203, E1303, E1403, E1503, E1603, E1703, E1803, E1903, E2003, E2103, E2203, E2303, E2403, E2503, E2603, E2803, E2903, E3003, E3103, E3203, E3403, E3403, E3503, E3603, E3703, E3803, E3903, E4003, E4103, E4203, E4303, E4403, E4503, E4603, E

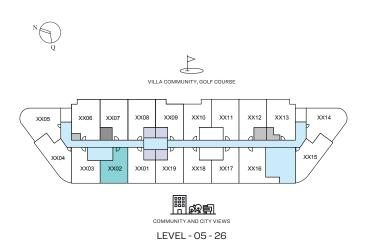


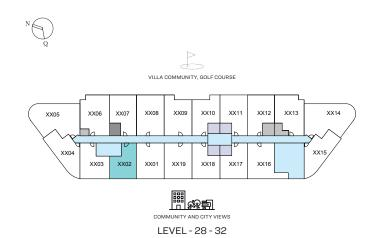
TYPE E (with balcony)

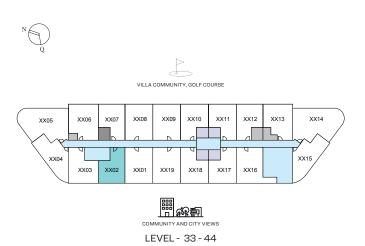
TOTAL SALEABLE AREA

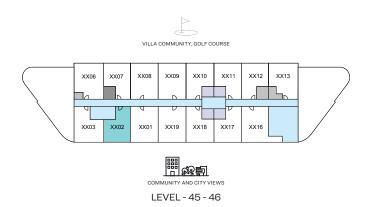
SUITE RANGE = 480.61 SQ.FT. - 481.04 SQ.FT. BALCONY RANGE = 55.11 SQ.FT. - 55.54 SQ.FT. TOTAL = 536.15 SQ.FT.











List of unit numbers with this unit plan:

VIEWS

Steet View

E502, E602, E702, E802

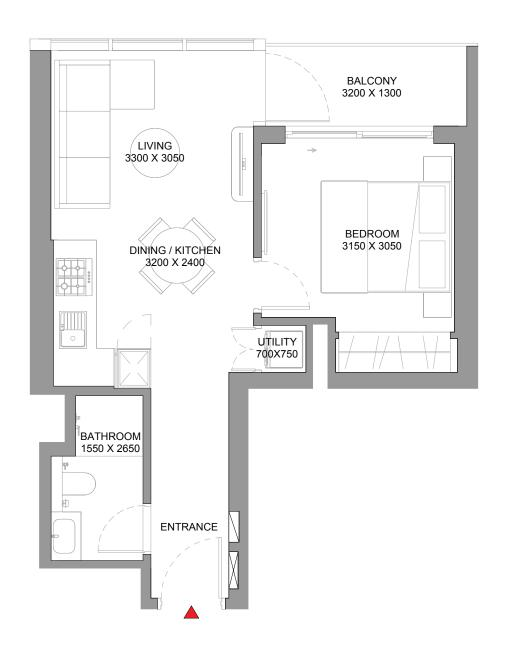
Community, City View

E902, E1002, E1102, E1202, E1302, E1402, E1502, E1602, E1702, E1802, E1902, E2002, E2102, E2202, E2302, E2402, E2502, E2602, E2802, E2902, E3002, E3102, E3202, E3402, E3402, E3502, E3602, E3602, E3602, E3902, E4002, E4102, E4202, E4302, E4402, E4502, E4602

TOTAL SALEABLE AREA

TYPE E (with balcony)

SUITE RANGE = 480.61 SQ.FT. - 481.04 SQ.FT. BALCONY RANGE = 55.11 SQ.FT. - 55.54 SQ.FT. TOTAL = 536.15 SQ.FT.



List of unit numbers with this unit plan:

VIEWS

Steet View

E502, E602, E702, E802

Community, City View

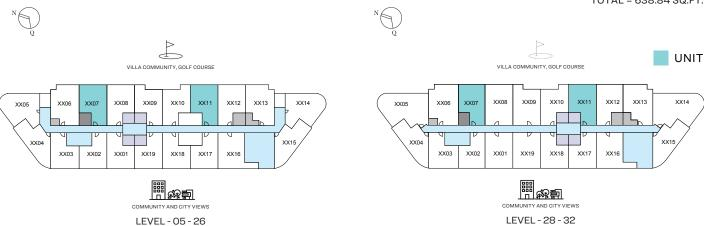
E902, E1002, E1102, E1202, E1302, E1402, E1502, E1602, E1702, E1802, E1902, E2002, E2102, E2202, E2302, E2402, E2502, E2602, E2802, E2802, E3002, E3102, E3202, E3402, E3402, E3402, E3602, E



TOTAL SALEABLE AREA

TYPE F (with balcony)

SUITE RANGE = 490.08 SQ.FT. - 490.51 SQ.FT. BALCONY RANGE = 148.33 SQ.FT. - 148.76 SQ.FT. TOTAL = 638.84 SQ.FT.



3600 X 1050 **BALCONY** 3250 X 2500 LIVING 3300 X 3050 BEDROOM 3150 X 3100 KITCHEN/DINING 3200 X 2400 UTILITY 700 X 750 BATHROOM 1550 X 2650 **ENTRANCE** List of unit numbers with this unit plan: E2111, E2211, E2311, E2411, E2511, E2611, E2811, E2911, E3011, E3111, E3211

Villa community, Amenities

VIEWS

Villa community

E511, E611, E711, E811, E911, E1011, E1111, E1211, E1311, E1411, E1511, E1611, E1711, E1811, E1911, E2011

Villa community, Amenities, Golf Course

E507, E607, E707, E807, E907, E1007, E1107, E1207, E1307, E1407, E1507, E1607, E1707, E1807, E1907, E2007, E1007, E100

Villa community, Golf Course

E2107, E2207, E2307, E2407, E2507, E2607, E2807, E2907, E3007, E3107, E3207

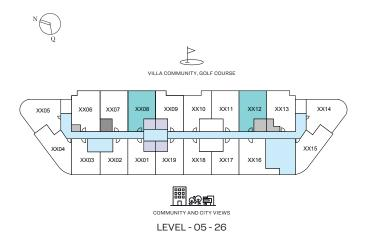


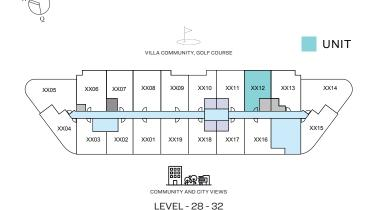
TOTAL SALEABLE AREA

SUITE RANGE = 486.85 SQ.FT. - 490.51 SQ.FT. BALCONY = 148.33 SQ.FT.

TOTAL RANGE = 635.18 SQ.FT. - 638.84 SQ.FT.







3700 X 1050 BALCONY 3300 X 2500 LIVING 3300 X 3050 KITCHEN/DINING BEDROOM 3150 X 2400 3150 X 3100 UTILITY 700 X 750 BATHROOM 1550 X 2650 ENTRANCE

List of unit numbers with this unit plan:

VIEWS

Villa community

E2112, E2212, E2312, E2412, E2512, E2612, E2812, E2912, E3012, E3112, E3212

Villa community, Amenities

 $\pmb{\mathsf{E512}}, \pmb{\mathsf{E612}}, \pmb{\mathsf{E712}}, \pmb{\mathsf{E812}}, \pmb{\mathsf{E912}}, \pmb{\mathsf{E1012}}, \pmb{\mathsf{E1112}}, \pmb{\mathsf{E1212}}, \pmb{\mathsf{E1312}}, \pmb{\mathsf{E1412}}, \pmb{\mathsf{E1512}}, \pmb{\mathsf{E1612}}, \pmb{\mathsf{E1712}}, \pmb{\mathsf{E1812}}, \pmb{\mathsf{E1912}}, \pmb{\mathsf{E2012}}$

Villa community, Amenities, Golf Course

E508, E608, E708, E808, E908, E1008, E1108, E1208, E1308, E1408, E1508, E1608, E1708, E1808, E1908, E2008

Villa community, Golf Course

E2108, E2208, E2308, E2408, E2508, E2608

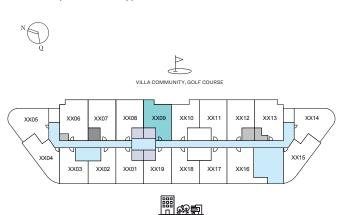


TYPE H (with balcony)

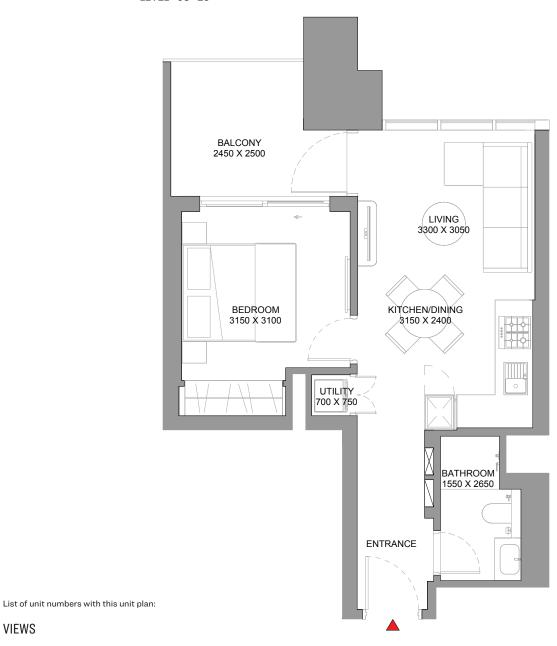
TOTAL SALEABLE AREA

SUITE = 490.40 SQ.FT. BALCONY = 89.99 SQ.FT. TOTAL = 580.39 SQ.FT.





LEVEL - 05 - 26





VIEWS

Villa community, Amenities, Golf Course

E509, E609, E709, E809, E909, E1009, E1109, E1209, E1309, E1409, E1509, E1609, E1709, E1809, E1909, E2009

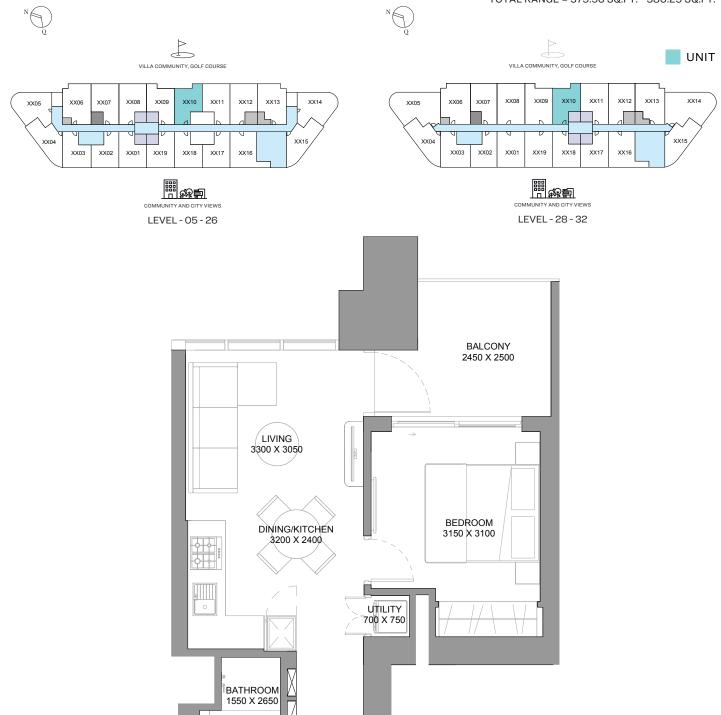
Villa community, Golf Course

E2109, E2209, E2309, E2409, E2509, E2609

TOTAL SALEABLE AREA

TYPE I (with balcony)

SUITE RANGE = 489.87 SQ.FT. - 490.30 SQ.FT. BALCONY RANGE = 89.99 SQ.FT. - 90.09 SQ.FT. TOTAL RANGE = 579.96 SQ.FT. - 580.29 SQ.FT.



List of unit numbers with this unit plan:

VIEWS

Villa community, Amenities

E510, E610, E710, E810, E910, E1010, E1110, E1210, E1310, E1410, E1510, E1610, E1710, E1810, E1910, E2010, E1010, E1010

Villa community

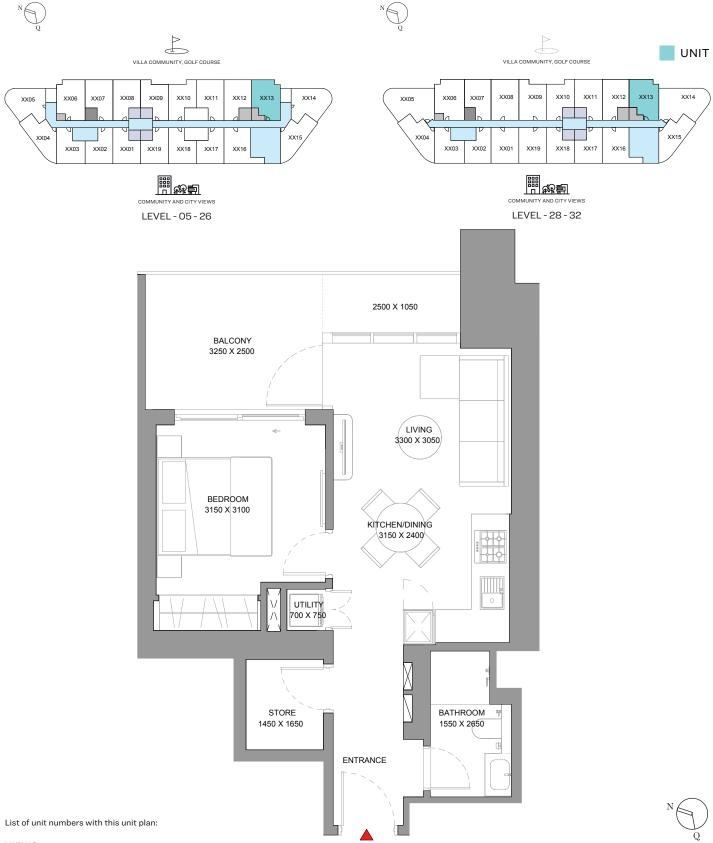
E2110, E2210, E2310, E2410, E2510, E2610, E2810, E2910, E3010, E3110, E3210

ENTRANCE

TOTAL SALEABLE AREA

TYPE J (with store room + balcony)

SUITE RANGE = 517.96 SQ.FT. - 521.30 SQ.FT. BALCONY RANGE = 133.47 SQ.FT. - 133.90 SQ.FT. TOTAL RANGE = 651.86 SQ.FT. - 654.77 SQ.FT.



VIEWS

Villa community, Amenities

E513, E613, E713, E813, E913, E1113, E1313, E1413, E1513, E1613, E1713, E1813, E1913

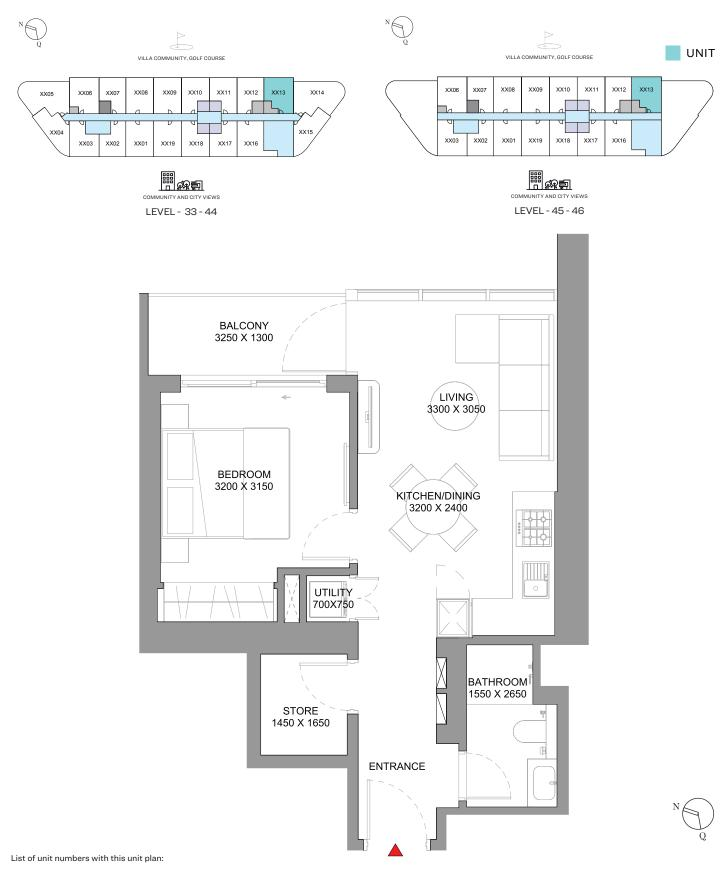
Villa community

E2113, E2213, E2313, E2513, E2613, E2813, E2913, E3113, E3213

TOTAL SALEABLE AREA

SUITE = 519.04 SQ.FT. BALCONY = 55.54 SQ.FT. TOTAL = 574.58 SQ.FT.

TYPE K (with store room + balcony)



VIEWS

Villa community

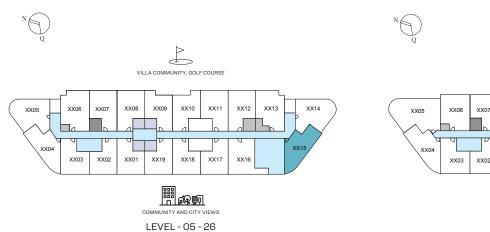
E3313, E3413, E3513, E3713, E3813, E3913, E4113, E4213, E4313, E4413, E4513, E4613

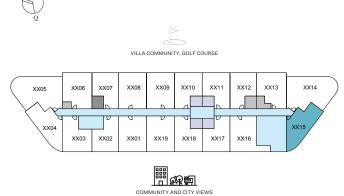
TYPE A (with study room + balcony)

TOTAL SALEABLE AREA

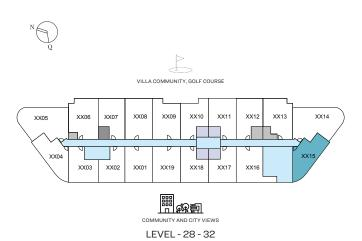
SUITE RANGE = 605.04 SQ.FT. - 606.22 SQ.FT. BALCONY RANGE = 62.97 SQ.FT. - 63.94 SQ.FT. TOTAL RANGE = 668.01 SQ.FT. - 670.16 SQ.FT.







LEVEL - 33 - 44



List of unit numbers with this unit plan:

VIEWS

Street View

E515, E615, E715, E815

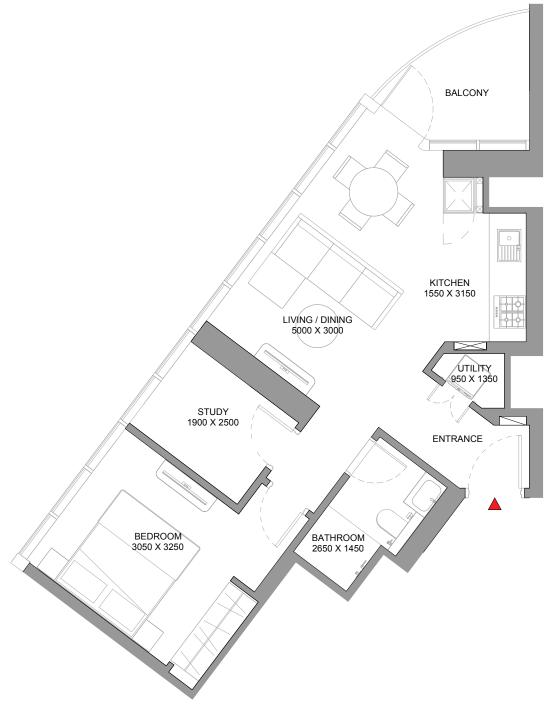
Community, City View

E915, E1015, E1115, E1215, E1315, E1415, E1515, E1615, E1715, E1815, E1915, E2015, E2115, E2215, E2315, E2415, E2415, E2615, E2815, E2915, E3015, E3115, E3215, E3315, E3415, E3515, E3615, E3715, E3815, E3915, E4015, E4115, E4215, E4315, E4415, E4415,

TYPE A (with study room + balcony)

TOTAL SALEABLE AREA

SUITE RANGE = 605.04 SQ.FT. - 606.22 SQ.FT. BALCONY RANGE = 62.97 SQ.FT. - 63.94 SQ.FT. TOTAL RANGE = 668.01 SQ.FT. - 670.16 SQ.FT.



List of unit numbers with this unit plan:

VIEWS

Street View

E515, E615, E715, E815

Community, City View

E915, E1015, E1115, E1215, E1315, E1415, E1515, E1615, E1615, E1715, E1815, E1915, E2015, E2115, E2215, E2315, E2415, E2515, E2615, $\pmb{\texttt{E2815}}, \pmb{\texttt{E2915}}, \pmb{\texttt{E3015}}, \pmb{\texttt{E3115}}, \pmb{\texttt{E3215}}, \pmb{\texttt{E3315}}, \pmb{\texttt{E3415}}, \pmb{\texttt{E3515}}, \pmb{\texttt{E3615}}, \pmb{\texttt{E3715}}, \pmb{\texttt{E3815}}, \pmb{\texttt{E3915}}, \pmb{\texttt{E4015}}, \pmb{\texttt{E4115}}, \pmb{\texttt{E4215}}, \pmb{\texttt{E4215}}, \pmb{\texttt{E4415}}, \pmb{\texttt$

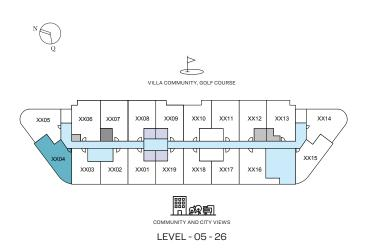


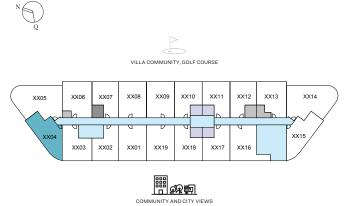
TYPE B (with study room + balcony)

TOTAL SALEABLE AREA

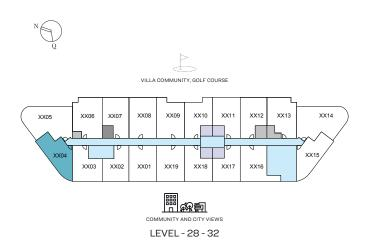
SUITE RANGE = 602.67 SQ.FT. - 603.96 SQ.FT. BALCONY RANGE = 62.43 SQ.FT. - 64.05 SQ.FT. TOTAL RANGE = 666.07 SQ.FT. - 666.72 SQ.FT.







LEVEL - 33 - 44



List of unit numbers with this unit plan:

VIEWS

Street View

E504, E604, E704, E804

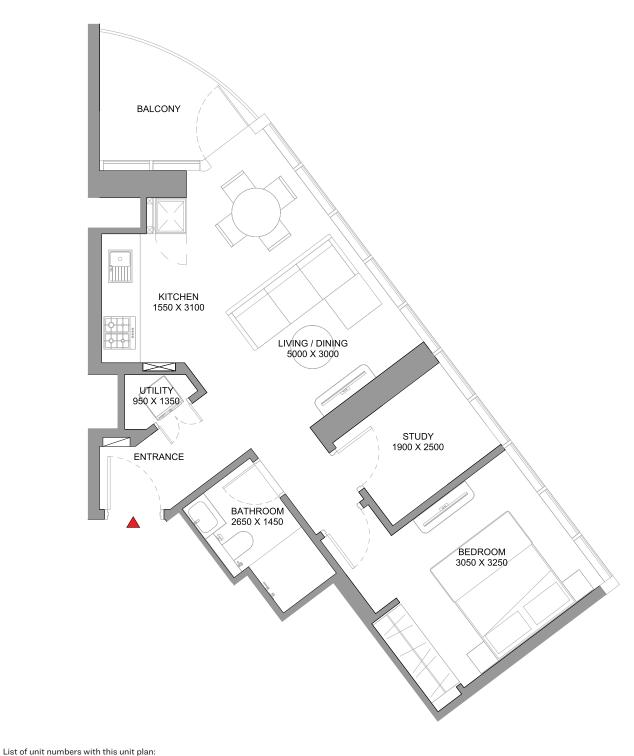
Community, City View

E904, E1004, E1104, E1204, E1304, E1404, E1504, E1604, E1704, E1804, E1904, E2004, E2104, E2204, E2304, E2404, E2504, E2604, E2804, E2904, E3004, E3104, E3204, E3304, E3404, E3504, E3604, E3704, E3804, E3904, E4004, E4104, E4204, E4304, E4404, E

TYPE B (with study room + balcony)

TOTAL SALEABLE AREA

SUITE RANGE = 602.67 SQ.FT. - 603.96 SQ.FT. BALCONY RANGE = 62.43 SQ.FT. - 64.05 SQ.FT. TOTAL RANGE = 666.07 SQ.FT. - 666.72 SQ.FT.



List of unit numbers with th

VIEWS

Street View

E504, E604, E704, E804

Community, City View

E904, E1004, E1104, E1204, E1304, E1404, E1504, E1604, E1704, E1804, E1904, E2004, E2104, E2204, E2304, E2404, E2504, E2604, E2804, E2804, E3004, E3104, E3204, E3304, E3404, E3504, E3604, E3704, E3804, E3904, E4004, E4104, E4204, E4304, E4404, E



TOTAL SALEABLE AREA

SUITE = 583.51 SQ.FT. BALCONY = 55.54 SQ.FT.

TYPE G (with study room + balcony)



List of unit numbers with this unit plan:

VIEWS

Villa community, Golf Course

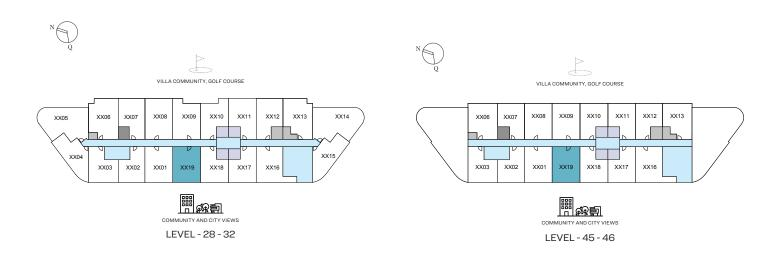
 ${\tt E3309, E3409, E3509, E3609, E3709, E3809, E3909, E4009, E4109, E4209, E4309, E4409, E4509, E4609}$

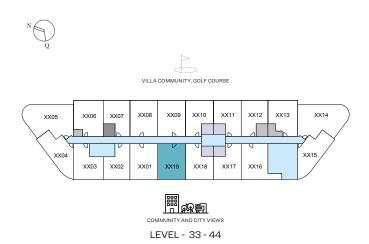
TYPE H (with study/store room + balcony)

TOTAL SALEABLE AREA

SUITE = 583.51 SQ.FT. BALCONY = 55.54 SQ.FT. TOTAL = 639.05 SQ.FT.







List of unit numbers with this unit plan:

VIEWS

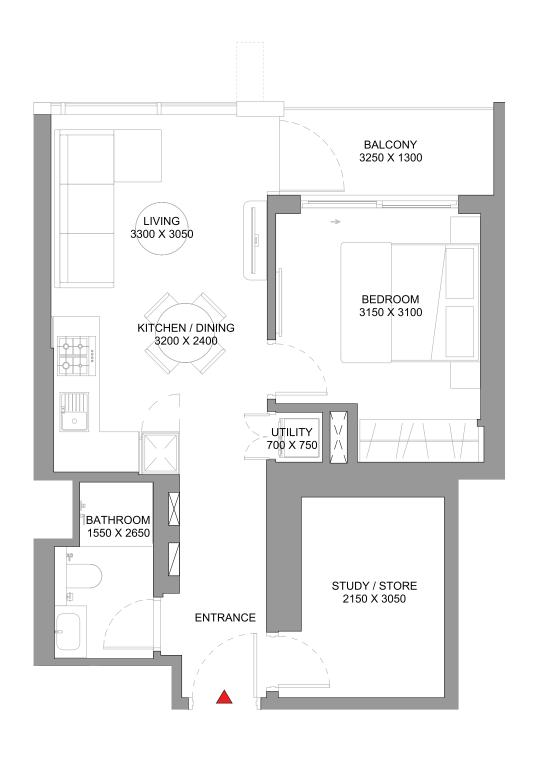
Community, City View

E2819, E2919, E3019, E3119, E3219, E3319, E3419, E3519, E3619, E3719, E3819, E3919, E4019, E4119, E4219, E4319, E4419, E4519, E4619, E4619,

TYPE H (with study/store room + balcony)

TOTAL SALEABLE AREA

SUITE = 583.51 SQ.FT. BALCONY = 55.54 SQ.FT. TOTAL = 639.05 SQ.FT.





List of unit numbers with this unit plan:

VIEWS

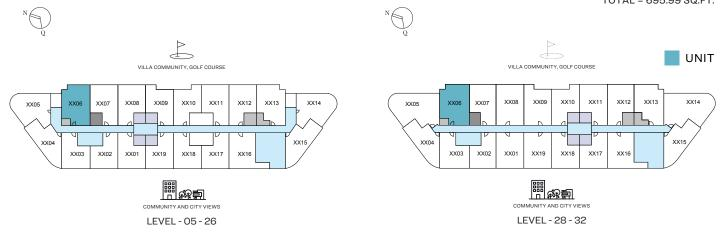
Community, City View

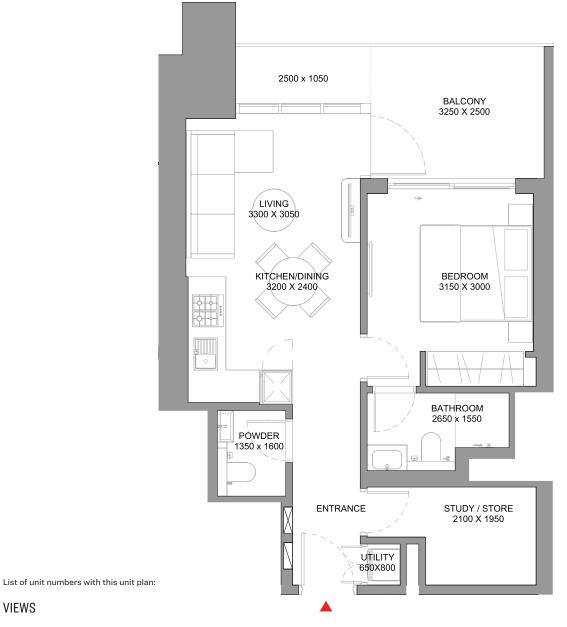
E2819, E2919, E3019, E3119, E3219, E3319, E3419, E3519, E3619, E3719, E3819, E3919, E4019, E4119, E4219, E4319, E4419, E4519, E4619, E4619,

TOTAL SALEABLE AREA

TYPE I (with study room + balcony)

SUITE RANGE = 562.09 SQ.FT. - 562.52 SQ.FT. BALCONY RANGE = 133.47 SQ.FT. - 133.90 SQ.FT. TOTAL = 695.99 SQ.FT.





VIEWS

Villa community, Amenities, Golf Course

 ${\tt E506, E606, E706, E806, E906, E1006, E1106, E1206, E1306, E1406, E1506, E1606, E1706, E1806, E1906, E2006, E1806, E1$

Villa community, Golf Course

E2106, E2206, E2306, E2406, E2506, E2606, E2806, E2906, E3006, E3106, E3206



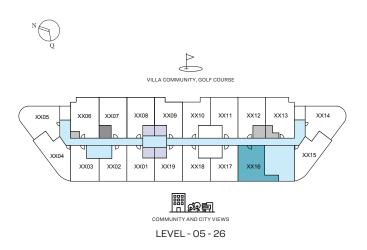
TYPE J (with with study room + balcony)

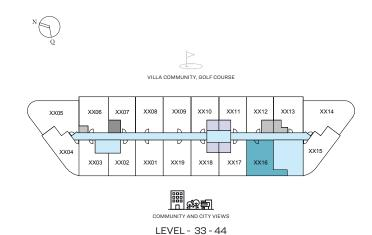
TOTAL SALEABLE AREA

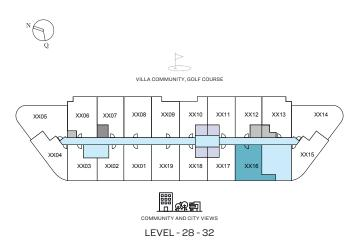
SUITE RANGE = 600.09 SQ.FT. - 600.52 SQ.FT. BALCONY = 101.40 SQ.FT.


TOTAL RANGE = 701.49 SQ.FT. - 701.92 SQ.FT.











List of unit numbers with this unit plan:

VIEWS

Steet View

E516, E616, E716, E816

Community, City View

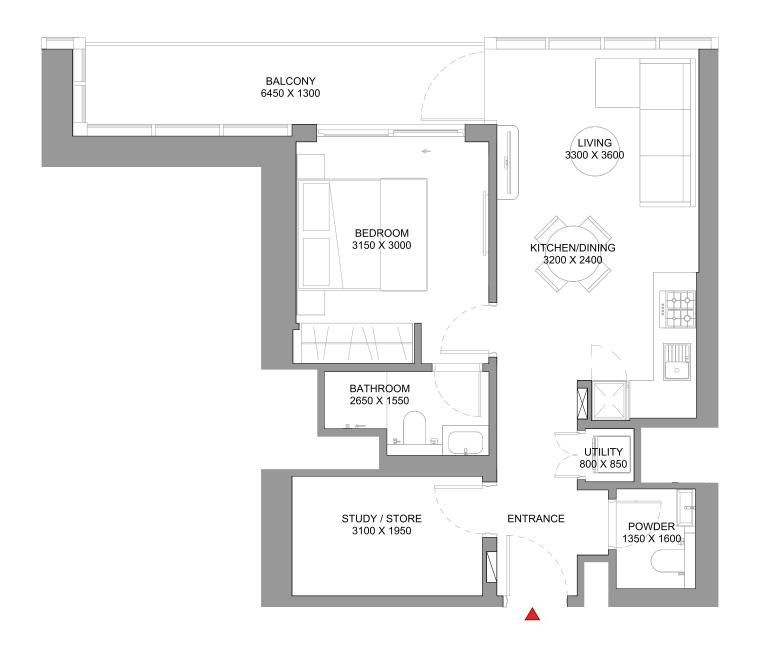
E916, E1016, E1116, E1216, E1316, E1416, E1516, E1616, E1716, E1816, E1916, E2016, E2116, E2216, E2316, E2416, E2516, E2616, E26

TYPE J (with with study room + balcony)

TOTAL SALEABLE AREA

SUITE RANGE = 600.09 SQ.FT. - 600.52 SQ.FT. BALCONY = 101.40 SQ.FT.

TOTAL RANGE = 701.49 SQ.FT. - 701.92 SQ.FT.



List of unit numbers with this unit plan:

VIEWS

Steet View

E516, E616, E716, E816

Community, City View

E916, E1016, E1116, E1216, E1316, E1416, E1516, E1616, E1716, E1816, E1916, E2016, E2116, E2216, E2316, E2416, E2516, E2616, E26

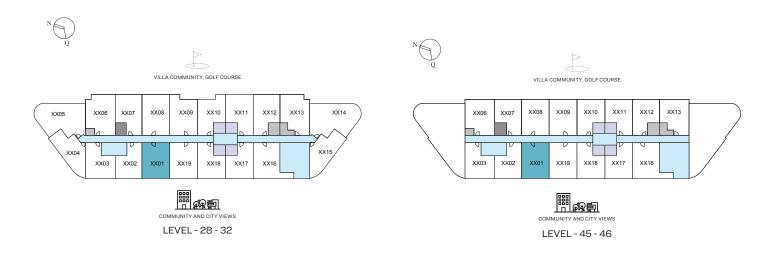


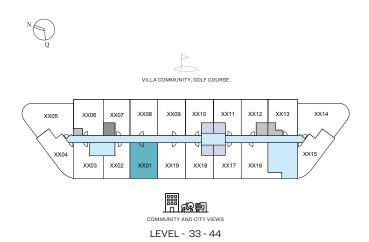
TYPE K (with study/store room + balcony)

TOTAL SALEABLE AREA

SUITE =617.96 SQ.FT. BALCONY = 55.54 SQ.FT. TOTAL = 673.50 SQ.FT.







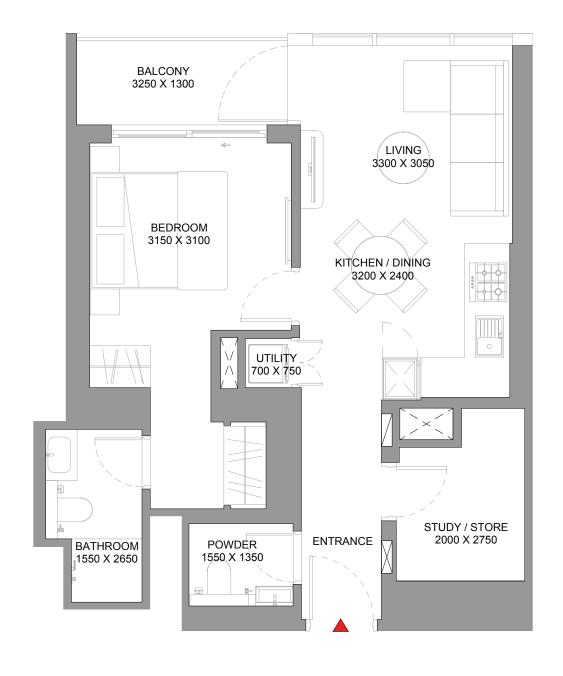
List of unit numbers with this unit plan:

VIEWS

Community, City View

E2801, E2901, E3001, E3101, E3201, E3301, E3401, E3501, E3601, E3701, E3801, E3901, E4001, E4101, E4201, E4201, E4401, E4501, E4601, E4601,

TYPE K (with study/store room + balcony)





List of unit numbers with this unit plan:

VIEWS

Community, City View

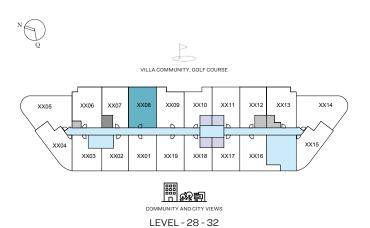
E2801, E2901, E3001, E3101, E3201, E3301, E3401, E3501, E3601, E3701, E3801, E3901, E4001, E4101, E4201, E4301, E4401, E4501, E4601, E4601,

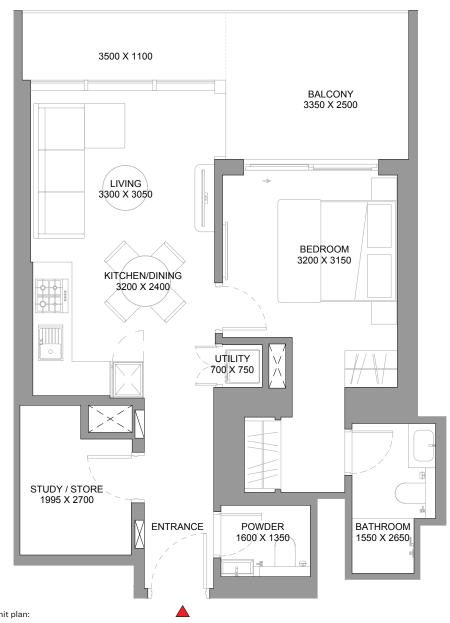
TYPE L (with study/store room + balcony)

TOTAL SALEABLE AREA

SUITE = 617.96 SQ.FT. BALCONY = 148.76 SQ.FT. TOTAL = 766.72 SQ.FT.









List of unit numbers with this unit plan:

VIEWS

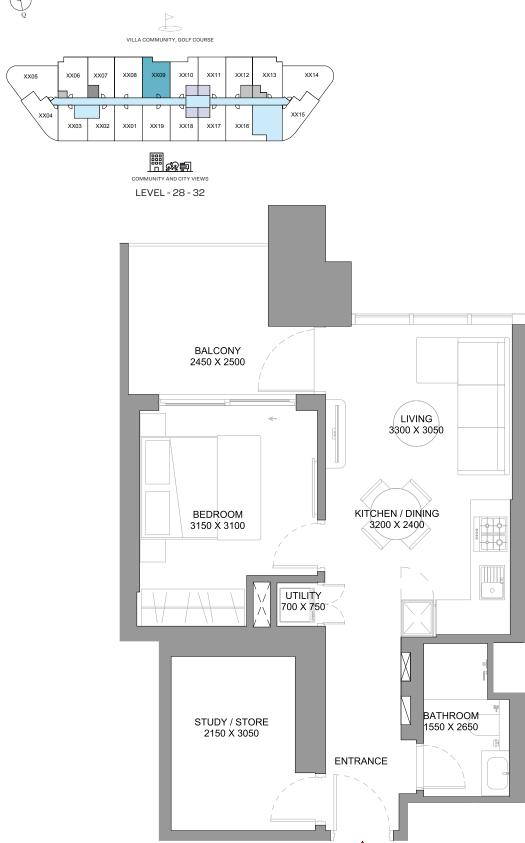
Villa community, Golf Course E2808, E2908, E3008, E3108, E3208

TOTAL SALEABLE AREA

SUITE = 583.19 SQ.FT. BALCONY = 90.09 SQ.FT. TOTAL = 673.28 SQ.FT.



TYPE M (with study/store room + balcony)





List of unit numbers with this unit plan:

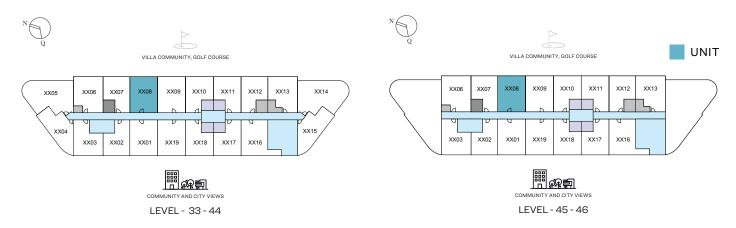
VIEWS

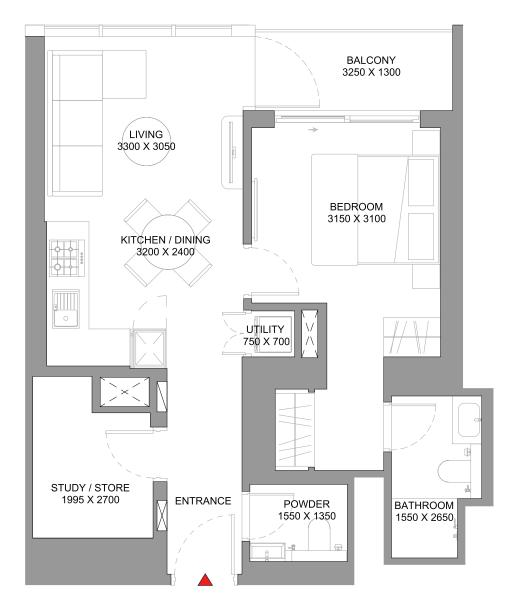
Villa community, Golf Course E2809, E2909, E3009, E3109, E3209

TOTAL SALEABLE AREA

TYPE N (with study/store room, powder room + balcony)

SUITE = 617.96 SQ.FT. BALCONY = 55.54 SQ.FT. TOTAL = 673.50 SQ.FT.







List of unit numbers with this unit plan:

VIEWS

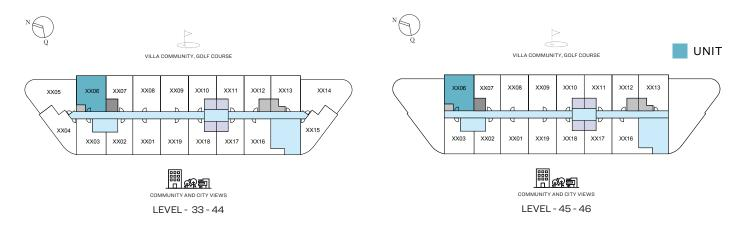
Villa community, Golf Course

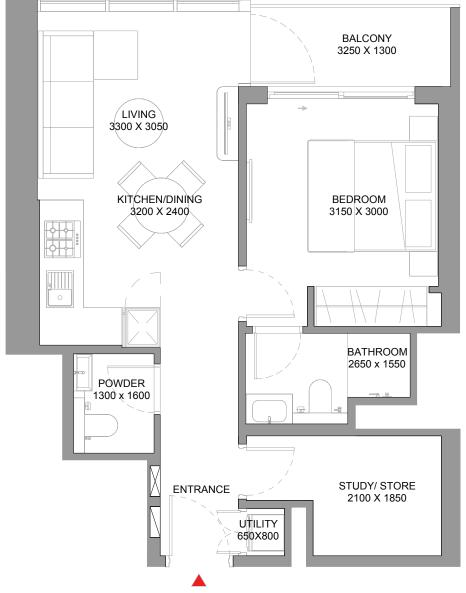
E3308, E3408, E3508, E3608, E3708, E3808, E3908, E4008, E4108, E4208, E4308, E4408, E4508, E4608

TOTAL SALEABLE AREA

TYPE O (with study/store room, powder room + balcony)

SUITE = 563.38 SQ.FT. BALCONY = 55.54 SQ.FT. TOTAL = 618.92 SQ.FT.







List of unit numbers with this unit plan:

VIEWS

Villa community, Golf Course

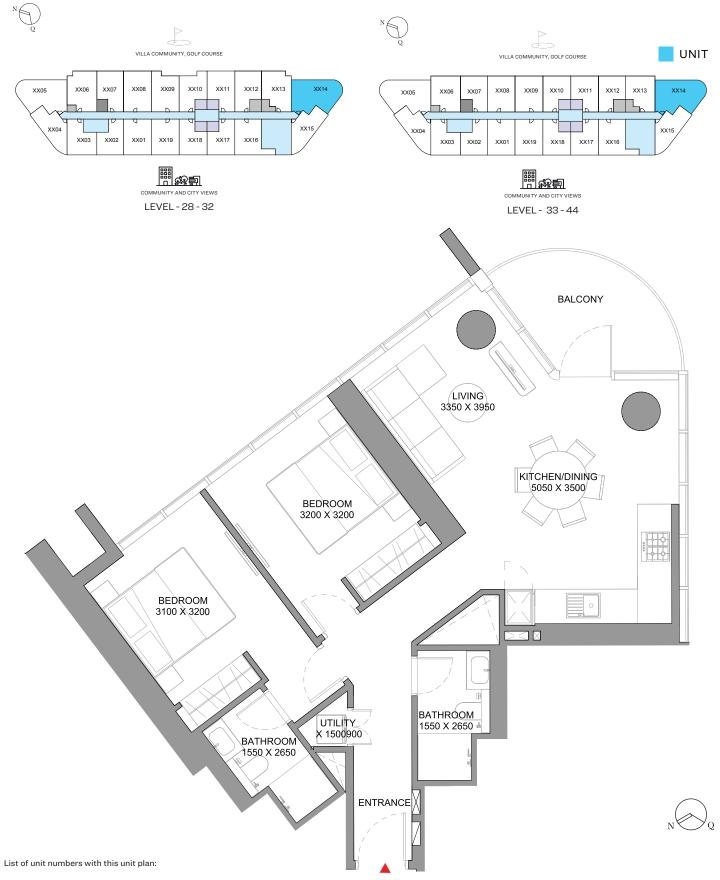
E3306, E3406, E3506, E3606, E3706, E3806, E3906, E4006, E4106, E4206, E4306, E4406, E4506, E4606

TOTAL SALEABLE AREA

TYPE A (with external shared powder + balcony)

SUITE RANGE = 896.42 SQ.FT. - 896.85 SQ.FT. BALCONY = 88.59 SQ.FT.

TOTAL RANGE = 985.01 SQ.FT. - 985.44 SQ.FT.



VIEWS

180 degree view (Villa community, Community)

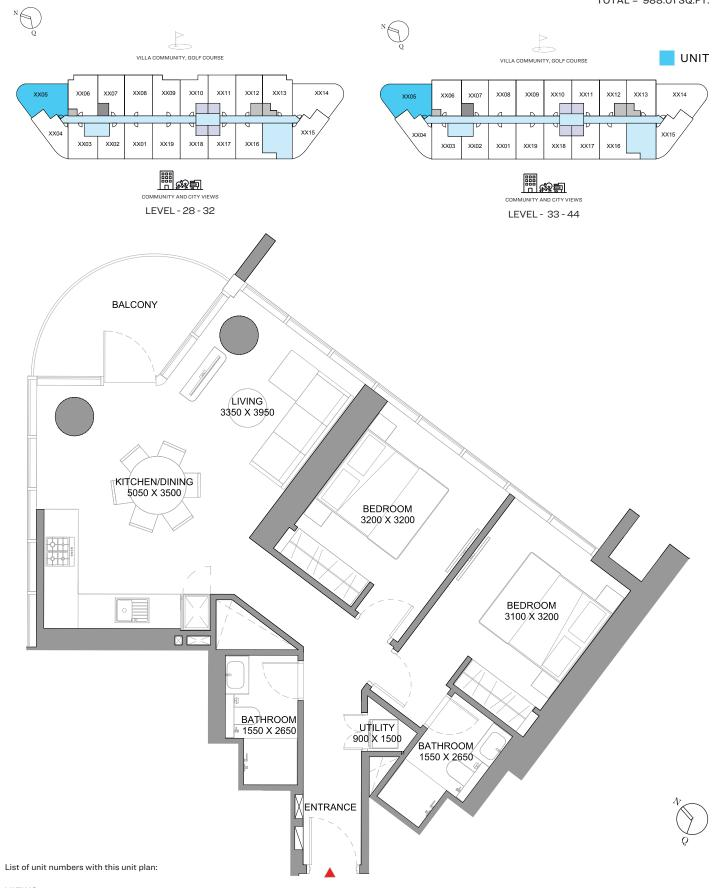
E2814, E2914, E3014, E3114, E3214, E3314, E3414, E3514, E3614, E3714, E3814, E3914, E4014, E4114, E4214, E4314, E4414, E4414,

Disclaimer: 1. All dimensions are in metric, measured to wall finishes. 2. All materials, dimensions & drawings are approximate. 3. Information is subject to change without notice, at developer's absolute discretion. 4. Actual area may vary from the stated area. 5. Drawing are not to scale. 6. All images used are for illustrative purpose only and do not represent the actual size, features, specifications, fittings and furnishings. 7. The developer reserves the right to make revisions/ alterations, at its absolute discretion, without any liability whatsoverer.

TOTAL SALEABLE AREA

TYPE B (with external shared powder + balcony)

SUITE = 899.32 SQ.FT. BALCONY = 88.69 SQ.FT. TOTAL = 988.01 SQ.FT.



VIEWS

 $180\ degree\ view\ (City\ View, Miracle\ Garden,\ Villa\ community,\ Golf\ Course)$

E2805, E2905, E3005, E3105, E3205, E3305, E3405, E3505, E3605, E3705, E3805, E3905, E4005, E4105, E4205, E4305, E4405, E4405,



SOBHA

